

QUICK GUIDE 29 May 2021, V2.1

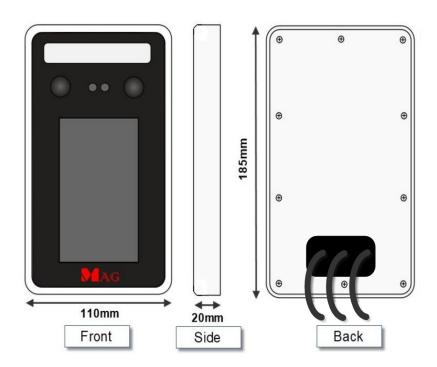
FR300 Face Recognition Reader

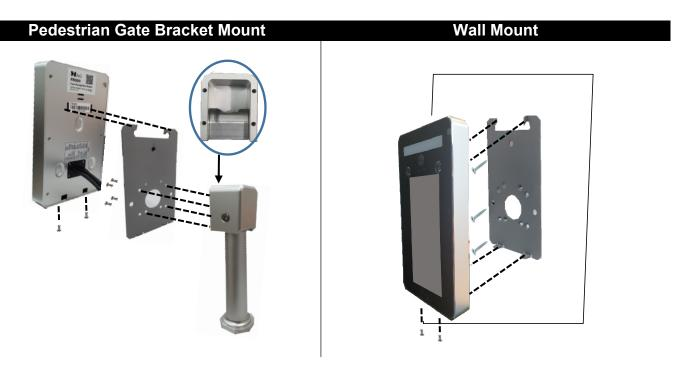
WWW.MAG.COM.MY



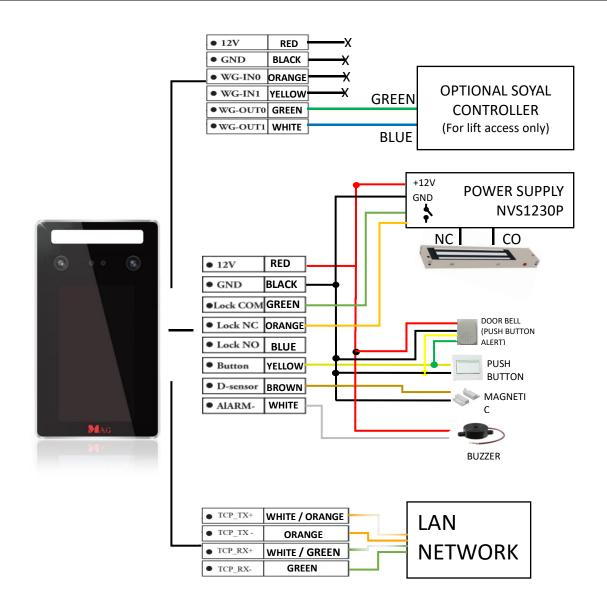
Technical Specification	
Description	Parameter
Access Mode	Dynamic Face Recognition, PIN Face Recognition + PIN
Validation Display	Name & Number
Facial Scanning Range	Purely Dynamic Face Recognition: 0.5-3m
	Infrared Live movement detection: 0.5-1.5m
Display Screen	5 inch smart touch screen
Operating System	LINUX
Relay Output	Lock Relay Output Alarm Relay Output
Relay Input	Door sensor
Push Button Input	Yes
Communication Interface	RS485, RS232,TCP/IP,WIFI
External Wiegand Port	Yes, WG26/34 Output/Input
Power Supply	DC 12V, 2A

Dimension





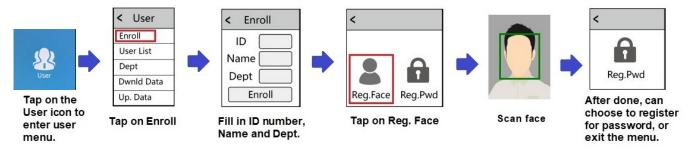
Wiring diagram and connection



Functional Setting



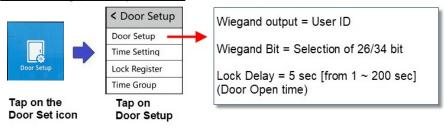
1) Enroll User



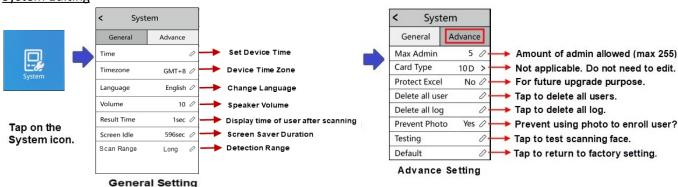
2) Check & Edit User List (Selection of Admin)



3) Door Setting (Door Open Time)



4) System Editing



© COPYRIGHT 2020. This documentation served as a reference only. It is subject to change without further notice. All the diagrams and information in this documentation may not be duplicated or modified in any form without the written approval from the management.