Datasheet: AirCheck™ G2 Wireless Tester

Wi-Fi is a complex technology, but testing it doesn't have to be. AirCheck[™] G2 Wireless tester is purpose built for the front-line IT responders dispatched to the complaints of: The Wi-Fi is not working or the Internet is down. The AirCheck G2 Wireless Tester provides fast, simple, and accurate isolation and troubleshooting, thereby reducing the time to resolution of wireless issues.



There are many variables that lead to Wi-Fi complaints, ranging from network based problems and configuration issues to environmental or client device misconfigurations. Collecting all the key pieces of information the very first time is key to every front-line IT responder to resolve any complaint. AirCheck G2 simplifies wireless troubleshooting by providing:

- A rugged, purpose-built wireless tester supporting the latest Wi-Fi technologies (802.11a/b/g/n/ac) that's easy to use and easy to carry
- A one-button AutoTest, which quickly provides a pass/fail indication of the wireless environment and identifies common problems for any level of Wi-Fi expertise
- An instant view of test results including network availability, connectivity, utilization, rogue devices, and interference detection
- A centralized test results management platform, Link-Live, that facilitates greater job visibility, project control and fleet management for larger distributed environments.


The intuitive user interface and management platform provides actionable intelligence to not only remove the complexity of wireless troubleshooting but also helps speed up closure of the trouble ticket. The cost of not getting the job done right the first time, leading to an escalation team visit, leads to ineffective usage of the escalation team efforts & end-user dissatisfaction due to slow problem-solving response time. AirCheck G2 provides front-line IT with complete & accurate wireless information to solve problems right the first time, instead of blindly escalating them.



Overview

AirCheck G2 integrates all Wi-Fi technologies plus interference detection, channel scanning, and connectivity tests. The one-button AutoTest and instant access to detailed information provides fast troubleshooting for the most common Wi-Fi pain points, including:

- Coverage problems
- Overloaded networks or channels
- Channel interference
- Connectivity problems
- Failed access points
- Rogue access points
- Client problems



AirCheck G2 Features

Supports 802.11a/b/g/n/ac — All in one handheld tool for all Wi-Fi technologies including true 802.11ac 3x3 support.

Instant-on operation — Powers up fast and automatically starts discovering networks, access points (APs), and channel activity.

Touchscreen Display — 5" Touchscreen display allows for better visibility and easier access to all the available operations/inputs.

Get answers fast — The one-button AutoTest quickly provides a pass/fail indication of the wireless environment and identifies common problems - for any level of Wi-Fi expertise.

Link-Live Cloud Service — Cloud-based results management dashboard provides test results, project control, and reporting capabilities for your network connectivity tests.

Identifies security settings for each Network and Access Point: Open, WEP, WPA, WPA2, and/or 802.1x.

Pinpoints Wi-Fi traffic and interference — Shows how much of each channel's bandwidth is consumed by 802.11 traffic and interference, and the APs using each channel.

Finds rogue APs and misbehaving clients — Flags unauthorized APs and clients. Hunt them down with the LOCATE function or find them even faster with the optional directional antenna.

Connection tests — Connects to networks or specific APs using WEP, WPA, WPA2, and/or 802.1x. Acquires an IP address and pings the router, gateway, and user-defined addresses to verify connectivity and network access inside and outside the firewall. Verifies connection quality.

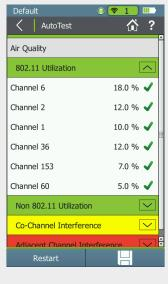
Wired Ethernet Tests — Allows for quick AP backhaul and wiring verification.

Designed for the field — Multi-hour battery life. One-handed operation. Rugged design.

Easy upgrades — The mini-USB port allows software upgrades in the field in just minutes using your laptop computer and the AirCheck G2 Manager Software. And with Gold support, you'll automatically receive upgrades at no additional charge.

AirCheck G2

AutoTest — Performs the following four essential Wi-Fi tests and a pass/fail indication of the wireless environment and identifies common problems — for any level of expertise.



AutoTest UI

Air Quality — Checks for Wi-Fi and non Wi-Fi utilization by channel, plus co-channel interference.

Ad Hoc Networks — Identify AP's that are configured in Ad Hoc mode since they could be a security risk.

Network Quality — Verify coverage, interference, security and ability to connect to specified networks.

Rogue Access Points — Identify AP's not listed in the profile.

Profiles — AutoTests are user configurable and based on the multiple profiles which can be stored in AirCheck G2 and selected for different sites or requirements. Results may also be stored for export to AirCheck G2 Manager or saved on the cloud using Link-Live.

Networks

Find security issues, rogue APs and coverage problems and view a list of all wireless networks heard by AirCheck G2. Instantly see the following for each network:

- Signal level
- Security / encryption
- Number of APs in network
- SSID name
- Type of network

Default		? 10	4	
< 🛛 Networks (5	4)	ſ		?
Sort: Signal Strength			$ \uparrow_{\downarrow}$	
Alpha24 132 🔽 🔟 1	SNR:	52 dB		
CRIS24 36 1	SNR:	48 dB		
EA6500_TAC_24g	SNR:	46 dB		
TAC-WPA2-Test	SNR:	46 dB		
[Hidden - Lnksys:93 -38 🔓 🖂 1				
EA6500_TAC_5g				
Snackers_CO_2.4G		38 dB		
snackers-DJMcD				
C]	

Access Points

Find configuration and coverage problems as well as rogue APs. View a list of all physical APs heard by AirCheck G2 or clients connected to a specific AP, and see the following:

- Channel
- Signal level
- AP name or MAC address
- SSID name (or count of SSIDs for virtual APs)
- Security / encryption
- Type of network



Access Points UI

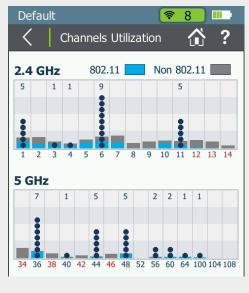
Channel Usage

Quickly determine if channels are overloaded due to Wi-Fi traffic (displayed in blue) or interference (displayed in gray). Verify channel-usage pattern or overlap and flag illegal use of channels.

With AirCheck G2, you can also detect the presence of interference. Devices that can cause interference include microwave ovens, cordless phones and headsets, Bluetooth® devices, and analog video cameras.

Drill in further to see the level of Wi-Fi traffic and interference over the last 60 seconds on a selected channel, as well as the access points using this channel.

- Signal level
- Security / encryption
- Number of APs in network
- SSID name
- Type of network



Channel Utilization UI

Locate Access Points and Clients

Track down rogue and other APs or clients by graphing the signal strength over time, or by using an audible indication which can be muted.



Locate UI

Client Details

Quickly identify AP configuration problems. View the following information for each physical AP:

- Signal-to-noise ratio
- SSID and BSSID
- ACL status, security and encryption

Defaul	t		0	? 56	
<	Clients ((18)		Â	?
Sort: MAC Addre					
Apple:	43:0e:d5	;			
198 🗖	Channel:	36	AP: M e	eru:02:1	c:47
Apple:	aa:6c:4b				
192 🖬	Channel:	36	AP: M €	eru:02:1	c:47
Apple:	d1:32:57	,			
-78 🗖	Channel:	100	AP: Cis	sco1130	-1Nort
Apple:	d4:95:cc				
all 🔓	Channel:	100	AP: Cis	sco1130	-1Nort
Fluke:	c 2:23:b7				
-42 🖬	Channel:	6	AP: C1	252-Kit	chen
HonHa	i:f3:3b:7	'd			
-59 🔒	Channel:	36	AP: lap	o-cos-us	-flk-
Intel:1	7:ef:30				
-66 🗖	Channel:	36	AP: lap	o-cos-us	-flk-
Intel:1	.9:57:0d				
	\square				

Connected clients UI

Connect

Verify network availability and access by connecting to a network (SSID) or specified AP using three simple steps:

- Associate with AP
- Request IP address from DHCP server
- PING gateway, DHCP server and user-defined addresses
- TCP port connectivity

Default	<mark>(≈ 3*)</mark> Ⅲ□
Connect to TAC	-WPA2-Test 🟠 ?
SSID	TAC-WPA2-Test
BSSID	a:d7:19:92:a9:d8
Link Uptime	0:00:23
Connection Establish	ed 🗸
IP Address	192.168.89.106 🔽
Gateway Found	192.168.89.24 🗸
DHCP Server Found	192.168.89.24 🔽
DNS 1 Found	192.168.89.24 🗸
Find DNS 2	\checkmark
Target Not Found	www.google.c 🔽
Link-Live Upload Fail	ed 🔽
Roaming Test	.og

Connect to SSID UI

View the process steps on the display and store them in a log for troubleshooting. Quickly test performance and quality of the connection by using the continuous ping response, loss-rate, and connection-range features.

Ethernet Tests

Allows for Wi-Fi AP backhaul and wiring verification.

- Diagnose and test Power over Ethernet (PoE), Link to the switch, DHCP, Gateway, and Internet connection
- Get VLAN, switch name, and port information via CDP/LLDP/EDP for your managed switches
 Automated reporting to Link-Live Cloud Service
- · Get detailed test results sent directly to your email

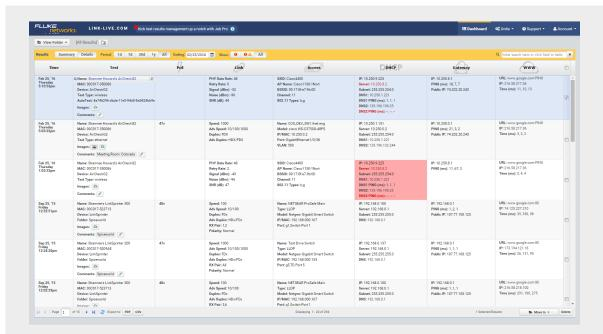
Default		(?	3 4	
< Et	hernet Test		<u></u>	· ?
POE	For	und, 50	.5 Volt	s
Link		100 M	bps/fu	
Port	COS_DEV	_SW1.f	net.en	g 🔽
DHCP		10.25	0.9.21	4 🔽
Default Gat	eway	10.	250.8.	1 🔽
Network	wv	vw.goog	gle.con	n 🔽
Upload Res	ults to Link-	Live		\checkmark
Restart	DHCP	Log		

Ethernet Test UI

RESULT MANAGEMENT OPTIONS

Link-Live Cloud Service

Once the AirCheck G2 is connected to the Link-Live Cloud service, basic network connectivity test results are automatically uploaded to the dashboard for project management and reporting. This internet-hosted service is available from anywhere at any time using any device with a browser and internet connection. It is especially useful for managers of remote teams that need visibility to test results instantly. In addition, teams that utilize the wired only companions to the AirCheck G2 such as the LinkSprinter, or LinkRunner have a single dashboard system to manage results from network connectivity tests.



Link-Live dashboard

AirCheck G2 Manager Software

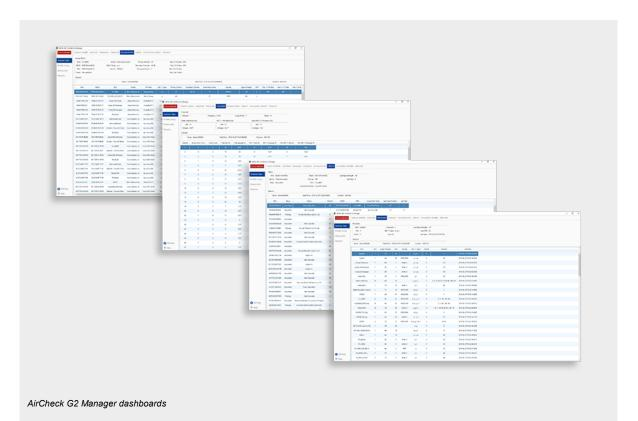
The AirCheck G2 Manager Software provides the ability to manage AirCheck G2 profiles and view detailed information on saved tests results. The AirMagnet Manager is free and available for download to any computer from the Link-Live Cloud Service.

Profiles

Easily configure, manage, and control the use of your AirCheck G2 — or an entire fleet of them — with the Profiles feature, which allows configuration of security settings, AutoTest limits, and target devices for connectivity. Name and transfer multiple profiles into AirCheck G2, as needed for different facilities. Profiles are password protected, eliminating worry about unauthorized access to your network if your AirCheck G2 is lost or stolen.

Record Sessions

You can easily view detailed information about networks, access points, channels, or clients on the AirCheck G2 Manager Software by viewing a saved session file. The session files will capture details including AirCheck G2 configuration, AutoTest results, lists of AP's / clients and channel usage.



Ordering Guide

Product	Description
AIRCHECK G2	AIRCHECK G2 WIRELESS TESTER
AIRCHECK-G2-1YS	1 Year Gold Tools Support for AIRCHECK-G2
AIRCHECK-G2-3YS	3 Year Gold Tools Support for AIRCHECK-G2
AIRCHECK-G2-KIT	AIRCHECK-G2 PLUS EXT-ENT, AUTO CHARGER, HOLSTER
AIRCHECK-G2-KIT-1YS	1 Year Gold Tools Support for AIRCHECK-G2 KIT
AIRCHECK-G2-KIT-3YS	3 Year Gold Tools Support for AIRCHECK-G2 KIT
ACKG2-HOLSTER	AIRCHECK G2 HOLSTER
ACKG2-LRAT2000	NETWORK TECH TROUBLESHOOTING KIT W/ACKG2,LRAT-2000
ACKG2-LRAT2000-1YS	1 Year Gold Tools Support for ACKG2-LRAT2000
ACKG2-LRAT2000-3YS	3 Year Gold Tools Support for ACKG2-LRAT2000
ACKG2-WBP-LION	AIRCHECK G2 LITHIUM ION REPLACEMENT BATTERY
EXT-ANT-RPSMA	EXTERNAL DIRECTIONAL ANTENNA, RSMA CONNECTOR
SOFTCASE-G2	SOFTCASE
PWR-CHARGER	AC CHARGER REPLACMENT

Technical Specifications

General Specifications	
Dimensions	3.8 in x 7.7 in x 1.6 in (9.7 cm x 19.6 cm x 4.1 cm)
Weight	18 oz (0.51 kg)
Battery	Rechargeable lithium-ion battery pack (3.6 V, 6 Ah, 21 Wh)
Battery life	Typical operating life is 4.5 hours. Typical charge time is 7 hours
External AC adapter/charger	AC input 85-264 Vac 47-63 Hz input power DC output 15 Vdc at 2 amps
Display	5.0 in color LCD with capacitive touch screen (480 x 800 pixels)
Keypad	1-key elastomeric (power only)
Host interface	1x micro USB Type B port
Adjunct Interface	2x USB 2.0 Type A port
Wireless antenna	3x Internal
External antenna port	Input only. Reverse-polarity SMA connector

Environmental Specifications	
Operating temperature	32°F to 113°F (0°C to +45°C) The battery will not charge if the internal temperature of the tester is above 122°F (50°C).
Operating relative humidity (% RH without condensation)	90% (50°F to 95°F; 10°C to 35°C) 75% (95°F to 113°F; 35°C to 45°C)
Storage temperature	-4°F to 140°F (-20°C to +60°C)
Shock and vibration	1 m drop test, Random, 3.8 grms, 5 Hz-500 Hz
Safety	IEC 61010-1: Pollution degree 2
Altitude	4,000 m; Storage: 12,000 m
EMC	IEC 61326-1: Basic Electromagnetic Environment; CISPR 11: Group 1, Class A

Wireless Specifications	
Specification compliance	IEEE 802.11a, 802.11b, 802.11g, 802.11n, 802.11ac
Wi-Fi Connectivity	802.11a, 802.11b, 802.11g, 802.11n, 802.11ac
Operating frequencies These are the center frequencies of the channels that the AirCheck G2 tester supports.	Frequencies of channels receivedThe tester receives on all of the frequencies in every country. 2.4 GHz band: $2.412 - 2.484$ GHz(channel 1 to channel 14) 5 GHz band: $5.170 - 5.320$ GHz, $5.500 - 5.700$ GHz, $5.745 - 5.825$ GHz(channels 34, 36, 38, 40, 42, 44, 46, 48, 52, 56, 60, 100, 104, 108, 112, 116, 120, 124, 128, 132, 136, 140, 149, 153, 157, 161, 165)Frequencies of channels transmitted:The tester transmits only on the frequencies allowed in the country where it is Operating. 2.4 GHz band802.11b: $2.412 - 2.484$ GHz (channel 1 to channel 14)802.11b: $2.412 - 2.484$ GHz (channel 1 to channel 14)802.111 40 MHz BW (HT20): $2.412 - 2.472$ GHz (includes all combinations of legal, bonded pairs of channels)

Certifications and C	ompliance
C€	Conforms to relevant European Union directives.
	Conforms to relevant Australian Safety and EMC standards.
cœ [®] us	Certified by CSA Group to North American safety standards.
FC	Complies with 47 CFR Part 15 requirements of the U.S. Federal Communications Commission.
anatel.	Certified by the National Agency of Telecommunications (Anatel).
	Conforms to relevant South Korean EMC Standards.

Additional South Korean EMC Standards Information

Electromagnetic Compatibility. Applies to use in Korea only. Class A Equipment (Industrial Broadcasting & Communications Equipment) [1] This product meets requirements for industrial (Class A) electromagnetic wave equipment and the seller or user should take notice of it. This equipment is intended for use in business environments and is not to be used in homes.

Wi-Fi Antennas	
Internal Wi-Fi antennas	Three internal 2.4 GHz, 1.1 dBi peak, 5 GHz, 3.2 dBi peak antennas.
External directional antenna	Antenna, frequency range 2.4 - 2.5 and 4.9 - 5.9 GHz. Minimum gain 5.0 dBi peak in the 2.4 GHz band, and 7.0 dBi peak in the 5 GHz band.
External antenna connector[1]	Reverse SMA
[1] External antenna port is receive-only (no transmit)	

[1] External antenna port is receive-only (no transmit).

AirCheck Manager Software	
Supported operating systems	Windows 7, Windows 8.1, Windows 10
Processor	400 MHz Pentium processor or equivalent (minimum); 1 GHz Pentium processor or equivalent (recommended) RAM 96 MB (minimum)
RAM	256 MB (minimum); 512 MB (recommended)
Hard disk	Up to 500 MB of available space may be required
Display	1280 x 1024 high color, 32-bit (recommended)
Hardware	USB Port

NETSCOUT. © 2016 NETSCOUT. Rev: 05/19/2016 4:49 pm (Literature Id: 216850)