Galltec Mess- und Regeltechnik GmbH

D-71145 Bondorf · Germany
Tel. +49 (0)7457-9453-0 · Fax +49 (0)7457-3758
E-Mail: sensoren@galltec.de · Internet:www.galltec-mela.de

MELA Sensortechnik GmbH

D-07987 Mohlsdorf-Teichwolframsdorf · Germany
Tel. +49(0)3661-62704-0 · Fax +49(0)3661-62704-20
E-mail:mela@melasensor.de · Internet: www.galltec-mela.de





Technical Data

Output 1: relative humidity

measuring range	0100% rh
accuracy (MR 595% rh at 1040°C) ±2% rh
influence of temp. <10°C, >40°C	0.1%/K additional

Output 2: temperature

measuring element (ref. DIN EN 60751) Pt 100 class	SS	В
measuring range30+7	°0	С
accuracy		

output:	01V (-2770°C)	±0.2 K
·	010V (-2970°Ć)	
	420mÀ0.2	
	(depending on the air speed)	

influence of temp. <10°C, >40°C ±0.007 K/K additional

Other data

ambient temperature	40+80°C
degree of protection electronics	
degree of protection of sensor head depen	ds on used
filter	
ZE13	IP 65
ZE04	
operating voltage:	
current output	1230V DC
voltage output (010V)	1530V DC
voltage output (01V)	630V DC
load resistance (010V, 01V)	≥10kΩ/≥2 kΩ
load (current output)	acc.diagram
power consumption	
010V, 2 x 01V	<5 mA
01V	<1 mA
minimum air speed (across the sensor)	
output: 2 x 420mA	≥1.5 m/s
420 mA, 2 x 010 V	≥1 m/s
010V, 2 x 01V	≥0.5 m/s

Directive about electromagnetic compatibility	2014/30/EU
DIN EN 61326-1	issue 07/13
DIN EN 61326-2-3	issue 07/13

self-heating coefficient Pt100 (v=2 m/s in the air) 0.2 K/mW

Product info sheet no. C 4.2 Humidity / temperature sensors

Compact sensors in a high-grade steel housing

MELA®-humidity/-temperature sensors in the VC and VR series are rod-shaped, compact sensors. They can be used in a wide range of applications and have been specially developed for use in extreme conditions. They are available with a 1.5 m connecting cable (VC series), without cable (VK series) or with a robust aluminium connecting head and terminal screws (VR series) for measuring relative humidity and temperature in air and other non-aggressive gases.

The advantages of the series .../9 are its improved dynamics, in particular at low air speeds and also its increased service life, even under more challenging operating conditions (pollutant impact or permanent humidity > 95 %rh).

When air speeds are extremely high combined with a high number of particles, using the series .../9 is not recommended.

Their design also makes them ideally suited for performing equilibrium humidity measurements in bulk materials and in brickwork (only series .../5).

Type versions

Measured variable	Analogue output	VK series without cable	VC series with 1,5m cable	VR series connecting head
F rel. humidity	420 mA	FVK3/x	FVC3/x	FVR3/x
	010 V	FVK2/x	FVC2/x	FVR2/x
	01 V	FVK1/x	FVC1/x	FVR1/x
C rel. humidity	420 mA, Pt100	CVK3/x	CVC3/x	CVR3/x
and temperature passive	010 V, Pt100	CVK2/x	CVC2/x	CVR2/x
	01 V, Pt100	CVK1/x	CVC1/x	CVR1/x
K rel. humidity	2 x 420 mA	KVK3/x	KVC 3/x	KVR3/x
and temperature active	2 x 010 V	KVK2/x	KVC 2/x	KVR2/x
	2 x 01 V	KVK1/x	KVC 1/x	KVR1/x
approx	. weight	90 g	150 g	130 g

Special versions available on request

- x=5: sintered high-grade steel filter ZE13
- x=9: integrated element filter of PTFE and high-grade steel filter ZE04
- x=9-ME: glass Pt100 1/3-DIN cl.B and 5 m connecting cable for VC series

User instructions

Install the Mela®-humidity/temperature sensors at a place in the room, plant or equipment where characteristic levels of humidity occur. Avoid installing them close to heaters or windows or against outside walls.

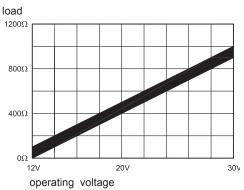
Concerning the "VC" and "VR" series the specified minimum air speeds and the operating voltage-adapted current at current-output (diagram) should be complied with. Deviations may lead to additional corrupted measurement readings because the sensor self-heats clocked operation will help to avoid this).

The sensor can be installed in any position. However, do avoid positions where water can enter. Dew formation and splashes do not damage the sensor, although corrupted measurement readings are recorded until all the moisture on and directly around the sintered inox filter has dried up. In order to maintain interference immunity in accordance with EN 61326 when it is in use, we recommend that you use a screened cable (type recommended: 8x AWG 26 C UL, order no. 5339) for connecting sensors of the VR series, and have this fitted into the sensor's EMC conduit thread by a qualified electrician.

Dust does not cause any harm to the humidity sensor, however, it affects the dynamic performance.

If there is an excessive build-up of dust, carefully unscrew the protective basket and rinse it out. It is important not to touch.

Load at current output



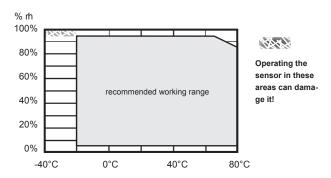
touch the highly sensitive sensing element in the process. The sintered protective basket should be in an absolutely dry condition when it is screwed on again in order to avoid measurement errors.

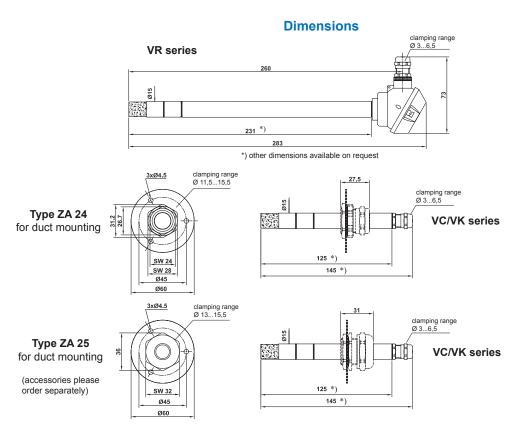
As a mounting support we recommend the mounting plate type ZA 24 (stainless steel base plate with brass screw connections) or ZA25 (stainless steel base plate with stainless steel screw connections) (see product info sheet no. F 5.1). In order to check functioning in the place of installation, we recommend that you use the ZE 31/1-type Mela® humidity standard with ZE 33-type testing adapter (product info sheet no. F 5.2).

The humidity sensor can also be used for measuring the humidity of the material via the measurement of the equilibrium humidity. Therefore insert the sensor head far enough into the material to be measured (e.g. bulk material or brickwork) and seal it in order to eliminate any connection with the ambient humidity in the room. The relative humidity is measured, which is a measure of the moisture of the material, as equilibrium humidity via the sorption isotherms of the material.

Please consult the **application instructions for the sensing elements** (product info sheet no. A 1) or check with the manufacturer for further information which you need to bear in mind when using humidity sensors with capacitive sensing elements.

Working range of humidity and temperature

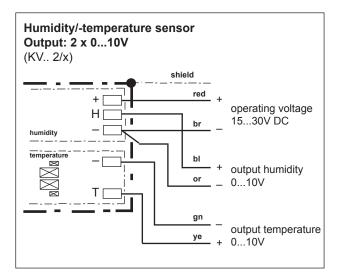


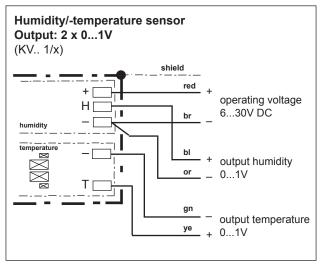


Humidity/-temperature sensors

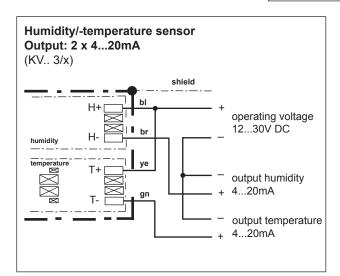
Compact sensors in a high-grade steel housing

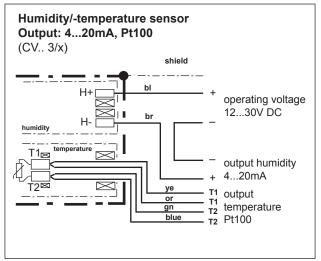
VC series

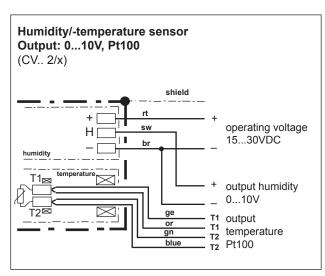


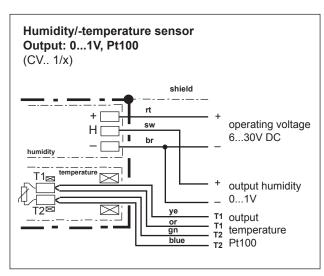


The electrical connection must only be carried out by properly qualified personnel.



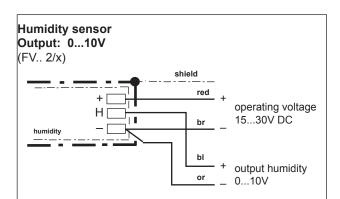


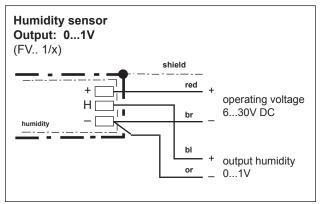


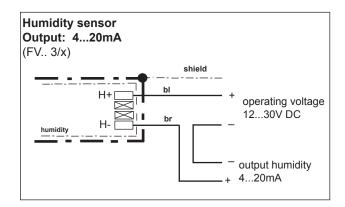


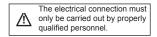
Humidity/-temperature sensors

Compact sensors in a high-grade steel housing VC series



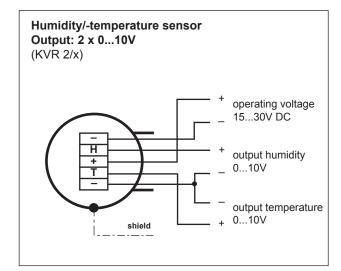


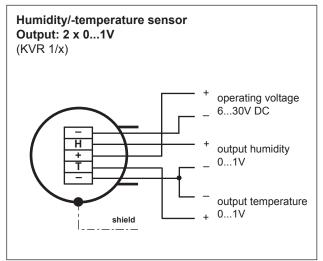




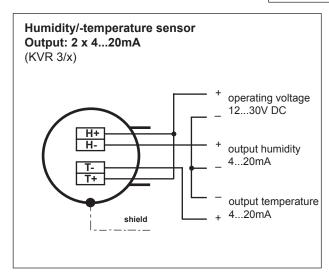
Humidity/-temperature sensors

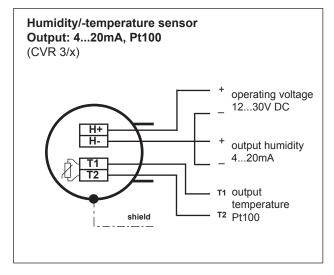
Compact sensors in a high-grade steel housing **VR** series

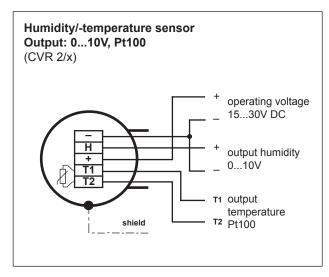


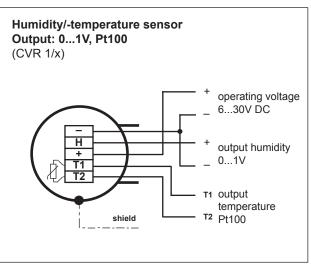


The electrical connection must only be carried out by properly qualified personnel.





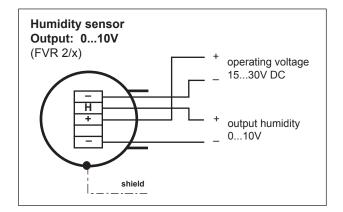


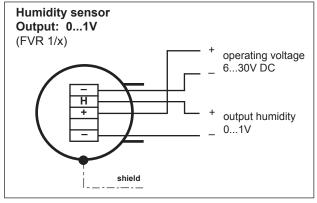


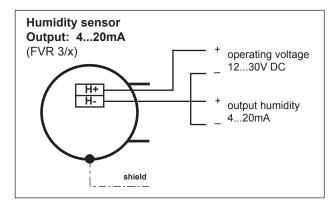
Humidity/-temperature sensors

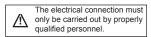
Compact sensors in a high-grade steel housing

VR series



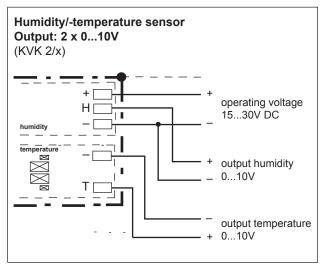


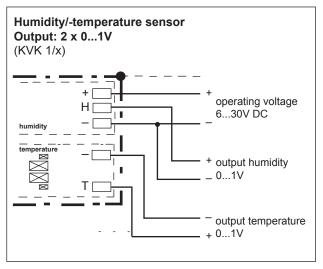




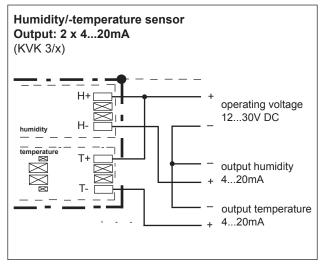
Humidity/-temperature sensors

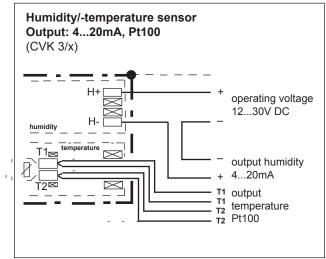
Rod-shaped compact sensors VK series

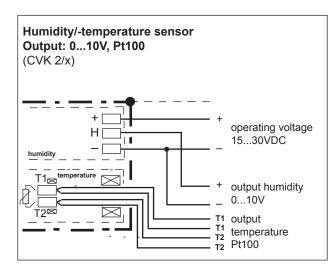


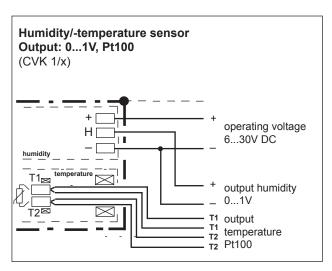


The electrical connection must only be carried out by properly qualified personnel.









Humidity/-temperature sensors

VK series Rod-shaped compact sensors

