Stackable Warning/ Signal Lights

SR/ SRP/ SRL/ SRLP



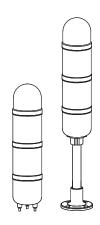












Precautions for Safety

Failure to follow the instructions below may cause a loss of life or serious physical injury.

- 1. During wiring or maintenance, please completely turn off the power of the product. (Failure to follow this may lead to an electric shock.)
- 2. Do not install the product in locations that subjects it to excessive dust or water other than the conditions designated by the IP protection ratings indicated for each product. (Failure to follow these instructions may cause a fire to the product, electric shock, physical injury, malfunction or damage to the product.)
- 3. Do not alter or repair this product. If maintenance or repair service is required, please contact your local Qlight contact point. (Failure to follow these instructions may lead to fire, electric shock, or product damage.)
- 4. Please apply the correct voltage to the product. (Failure to follow these instructions may lead to fire, electric shock, or product damage.)
- 5. When the product is applied to a condition that may impact lives or property, please make sure to have a double safety device. (Failure to follow this may cause damage to property, fire, electric shock and loss of life.)

Precautions for Correct Use

Failure to follow the proper instructions may cause damage to property, the product, or malfunction of the product that would void the warranty.

- 1. Please remove any objects that can interrupt ventilation around the product.
- 2. Please turn off the power of the product immediately if it fails to operate properly.
- 3. Carefully wire the product according to each product's specification.
- 4. Please be careful in preventing chemicals such as thinner, benzene, etc. in contact with the surface of the product.
- 5. Do not apply excessive force/impact to the product.
- 6. Failure to follow any of the instructions above may cause malfunction or damage to the product, fire, and electric shock.

Ordering Specifications

SRL	. 3	. 220	· RAG	
[Model number]	[Layer]	[Voltage]	[Color]	
1	1	1	1	
•SR	• 1-1Layer	• 12 - DC12V	R-Red	
•SRP	• 2-2Layers	• 24 - DC24V	A-Amber	
	 3-3Layers 	• 110 -AC110V	G-Green	
		• 220 - AC220V		
•SRL	• 1-1Layer	• 12/24 - DC12V-24V	R-Red	
•SRLP	• 2-2Layers	• 110 -AC110V	A-Amber	
	• 3-3Layers	• 220 -AC220V	G-Green	



Please scan the QR code for more detailed product information.

Product Specifications

• SR/ SRP

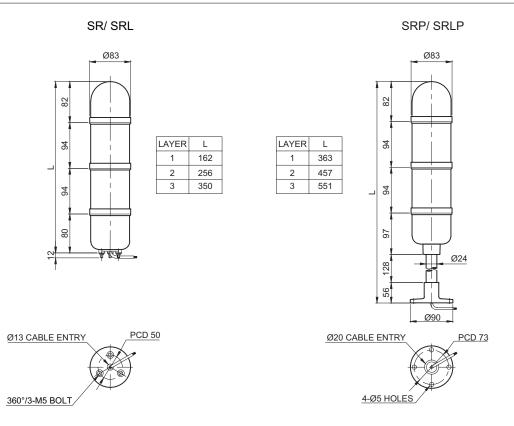
Model Layer	Voltage	C	Bulb specifications			Cortificato	Majaht	Calan	
		Current	Volts/Watts	Configuration	Part#	Certificate	Weight	Color	
SR SRP 2		DC12V	0.488A	12V5W		5		0.28kg	D D . I
	1	DC24V	0.310A	24V5W		6			
	AC110V	0.102A	12V5W		5		0.49kg	R-Red	
	AC220V	0.051A	12V5W		5				
		DC12V	0.968A	12V5W		5		0.501	
	DC24V	0.620A	24V5W	T16x35 15S	6	_	0.53kg	R-Red G-Green	
	AC110V	0.146A	12V5W		5		0.701		
		AC220V	0.073A	12V5W		5		0.76kg	
		DC12V DC24V	1.453A	12V5W		5		0.71kg	R-Red A-Amber G-Green
	,		0.930A	24V5W		6			
	3	AC110V	0.191A	12V5W		5		4.041	
		AC220V	AC220V 0.095A 12V5W		5		1.04kg	O-Green	

• SRL/ SRLP

Model number	Layer	Voltage	Current	Certificate	Weight	Color
SRL SRLP	1	DC12V-24V	Max.0.125A		0.23kg	
		AC110V	0.065A	-	0.451	R-Red
		AC220V	0.030A		0.45kg	
	2	DC12V-24V	Max.0.245A		0.37kg	R-Red G-Green R-Red A-Amber G-Green
		AC110V	0.075A		0.70kg	
		AC220V	0.040A			
	3	DC12V-24V	Max.0.370A		0.53kg	
		AC110V	0.090A		0.89kg	
		AC220V	0.045A			

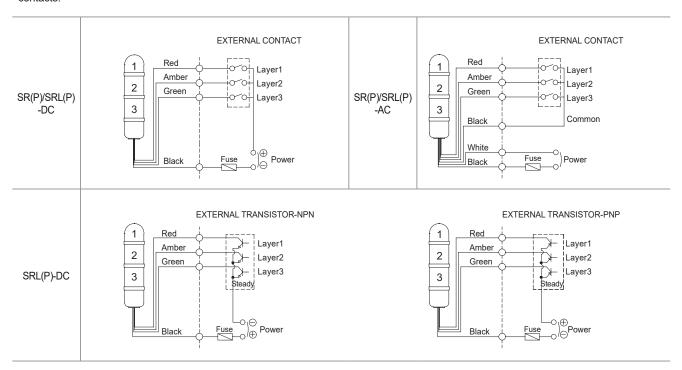
• Protection rating : IP44
• Ambient operating temperature : -20°C to +50°C

Dimensions (Units: mm)



Wiring Instructions

- SRL/SRLP model wiring can be done with either external contacts or external transistors.
- In case of wiring with transistors, pleaseselect the proper transistor type: eitherNPN or PNP based on the source voltagesetting.
- The SR/SRP type warning lights use light bulbs which do not allow the use of transistors to register the connection. Please use external contacts.



SRLP

- External power line UL1015 AWG18(0.75sq) × 2C 400mm
- External signal line UL1007 AWG22(0.3sq) 400mm

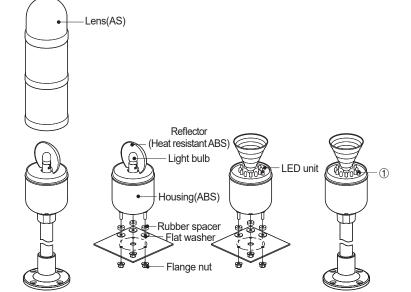
SR

Parts Definition/ Installation/ Light Function Selection

SRL

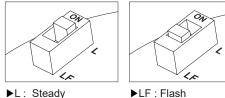
■ Parts Definition/ Installation

SRP



■ Light Function Selection(SRL/SRLP only)

• Please refer to the chart below to use light function selection switch(①) located inside the product.



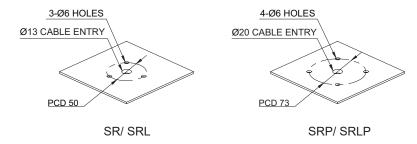
 Default function is set at steady LED. Select the desired function for your application during installation.

- First, remove the flange nuts from bolts and place the product through the mounting surface holes.
- Fasten the flange nuts on the opposite side of the mounting surface until the product is tightened securely.

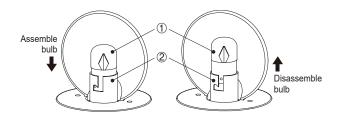
Mounting Hole Specifications/Bulb Replacement Instructions

■ Mounting Hole Specifications

• Machine holes on the mounting surface referring to the diagram below.



■ Bulb Replacement Instruction(SR/SRP only)



- Please wait at least 1 minute after turning off the power before replacing the bulb.
- In order to dissemble the bulb, please push down the bulb(①) lightly and screw it counterclockwise.
- In order to put the bulb in to the unit, please place the bulb(①) in the socket(②) and screw it clockwise while lightly pushing down the bulb.

Installation Environment and Protection Rating

- This product is designed for use with protection rating of IP44.
- If the product is installed in locations that subject it to excessive dust or water other than the designated IP protection rating indicated(IP44), it may cause malfunction or damage to the product.
- In case of outdoor applications, install the product in the upright position. Do not install the product horizontal or upsidedown positions where water can potentially penetrate into the product and impact it's operation.
- For further information, please visit our website (www.qlight.com).

• Qlight products are designed to meet strict quality and technical standards. Thus, the Qlight brand is widely recognized for its high quality and technical innovations from leading institutions around the world.



ISO International Organization for Standardization

Qlight quality assurance systems have been certified by ISO by applying the ISO 9001:2008, KS Q ISO 9001:2009 regulation.



ATEX The European Regulatory
Framework or Manufacture,
Installation and Use of Equipment in Explosive Atmospheres

Qlight's explosion proof products comply with ATEX Directives 94/9/EC.



KCs Explosion Proof Device Safety Certification System

The safety performance of machines and equipment subject to safety certification and Technical capability and production system have been certified safety certification standards.



CCS China Classification Society

Qlight's design and quality assurance system has been certified by the China Classification Society.



LR Lloyd's Register

Qlight's design and quality assurance system has been certified from Lloyd's Register.



KC Korea Safety Certification

Qlight's products are certified by KC for preventing accident caused by fire.



ICAO International Civil Aviation Organization

Qlight guarantees our products satisfy the criteria regulated by the International Civil Aviation Organization(ICAO, FAA).



UL Underwriters Laboratories

Qlight's design and quality assurance system has been certified from UL to ensure the stability of consumption goods and to protect consumers.



CCC China Compulsory Certificate

Qlight's has obtained CCC which guarantees safety, protection against fraud, environment, etc.



RoHS2 Restriction of Hazardous Substances Directive

Qlight c omplies with the Restriction of Hazardous Substances Directive by limiting its use of hazardous materials.



IECEx International Explosion Proof Certification (IECEx)

Certified that Qlight's products are being manufactured and manage according to international standards.



NEPSI National Supervision and Inspection Center for Explosion Protection and Safety of Instrumentation

Qlight's design and manufacturing system meets the People's Republic of China National explosion proof Standard.
(Chinese Standard-GB3836/GB12476)



TIIS Japan Explosion-proof Certification

TIIS is a Japanes explosion proof test and certification system accordance with the Ministry of Health, Labour and Welfare Notice and the explosion proof guidelines for factory electrical equipment. Qlight's explosion proof products hasve been tested and certified by TIIS.



RMRS Russian Maritime Register of Shipping

Qlight's design and quality assurance system has been certified from Russian Maritime Register of Shipping.



KR Korean Register of Shipping

Qlight's design and quality assurance system has been certified by the Korean Register of Shipping.



E-mark Commission Directive Regarding Vehicle Industry

Qlight has obtained EU mark for approved vehicles and vehicle components sold into the EU(EEA: European Economic Area)



KCC Conformity Assessment of Broadcasting Communication Equipment

Qlight has been certified to protect the electromagnetic environment that causes unwanted electromagnetic waves from the device, communication failure due to other devices or external radio waves, and malfunction of the device.



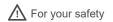
CCCF China Certification Center for Security & Protection

Olight has passed the rigorous examination process of "Passing Fire Protection Products Centering" In order to sell fire-fighting products such as fire alarm equipment to Chinese market



CE European Commission

Qlight has been certified by the European Commission.



Specification and dimensions listed in this catalogue subject to change without notice for product quality improvement. The newest product information is available on our website.(www.qlight.com)

Please read the instruction manual attached to the product carefully before installation and use.

Qlight Co., Ltd. www.qlight.com | trade@qlight.com

Head Office | Suite #1510, STX-V Tower, 128 Gasan digital 1-ro, Geumcheon-gu, Seoul, Korea

Tel. +82-2-2679-6152(Toll free. +82-80-328-2222) Fax. +82-2-2679-6154

Factory | 185-25, Mukbang-ro, Sangdong-myeon, Gimhae-si, Gyeongsangnamdo, Korea Tel. +82-55-328-1111(Toll free. +82-80-328-1111)

Qlight OverSEAs Sales Dept | 704 Nakdong-daero, Sasang-gu, Busan, Korea(Eomgung-Dong) Tel: +82-51-620-4100

Qlight Public Relations & Marketing Team Office | 704 Nakdong-daero, Sasang-gu, Busan, Korea(Eomgung-Dong) Tel. +82-51-245-0017

Qlight USA, Inc. www.qlight.com www.qlightusa.com | sales@qlightusa.com

3003 North First Street, Suite #341, San Jose, CA 95134 USA Tel. +1-408-519-5740 Fax. +1-408-519-5739

SHANGHAI Qlight Electronic Co., Ltd. www.qlight.com www.qlightcn.com | qlightcn@qlight.com

China Factory/ Shanghai Sales Office | #19, Nanda Road, Baoshan Area, Shanghai, China Tel. +86-21-6651-7100 Fax. +86-21-6315-3929 China Factory Site 2 (Qidong) | #33, Haiyan Road, Qidong High-tech Industrial Development Zone, Qidong, Jiangsu Province, China Tel +86-513-8384-9999 Fax +86-513-8384-9910



Product Operation Inquiry / Customer Support +82-51-620-4100

You can expect prompt service if you have exact information such as model name, symptom, telephone number and address.

**ALL PRODUCT, PRODUCT SPECIFICATIONS AND DATA ARE SUBJECT TO CHANGE WITHOUT NOTICE TO IMPROVE

RELIABILITY FUNCTION OR DESIGN OR OTHERWISE

RELIABILITY, FUNCTION OR DESIGN OR OTHERWISE.

Head office: Suite #1510, STX-V Tower, 128 Gasan digital 1-ro, Geumcheon-gu, Seoul, Korea (Postal Code: 08507)
Factory: 185-25, Mukbang-Ro, Sangdong-Myeon, Gimhae-Si, Gyeongsangnam-Do, Korea (Postal Code: 50805)

www.qlight.com