

VMS4x00/5x00

PRECISE OBJECT MEASUREMENT AT VERY HIGH SPEEDS

100



Track and trace systems

MILLIMETER ACCURACY

Digitalization and the ever-growing demands for cost-effective and intelligent logistics planning pose great challenges to retail and warehousing centers as well as courier, express, parcel, and postal services (CEP). Companies that wish to remain competitive must optimize their logistics processes on an ongoing basis. A key approach for achieving this is to automate the material flow. The dynamic and non-contact measurement of transported goods or shipments provides a crucial advantage in this regard. The greater the reliability, precision and speed with which dimensions are detected and documented, the better the existing resources can be allocated automatically and utilized cost-effectively.

PRECISION FOR EVERY APPLICATION

The VMS4x00/5x00 track and trace systems are ideal for challenging applications in the field of non-contact dynamic measurement, position determination as well as deformation control for objects on a diverse range of conveyor systems.

VMS4x00/5x00 system solutions

CEP: The systems in the VMS4x00/5x00 range measure and count objects using a stored scale value so that accurate master data (length, width and height) can be output and the flow can be measured. They reliably capture cuboid and irregularly shaped objects, whether they are singulated or touching.



- · Controlled presorting for sorter systems
- Monitoring and optimization of plant utilization
- Reliable data basis for billing the end customer
- Higher LFT rate (legal-for-trade)
- Optimization of load proposal lists



Retail and warehousing centers: Regardless of shape and size, the VMS4x00/5x00 track and trace systems reliably measure and count cubic and cuboid objects to output their dimensions.


- Optimal storage place allocation
- Creation of load proposal lists
- Protection of conveyor systems and quality control of cuboid objects by means of deformation detection


SIZE MEASUREMENT WITHOUT COMPROMISE

Individually combinable separate components open up a vast array of applications. The number of LMS sensors varies depending on the application and the object shape to be measured. These can also be combined with additional reading and weighing stations in many different ways.

Three-dimensional view for targeted control

- The Sensor Integration Machine combines the individual measured values into a point cloud to form a three-dimensional image
- Provides traceability of the material handling process in the event of damage

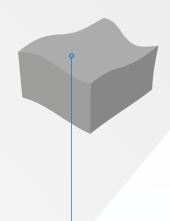


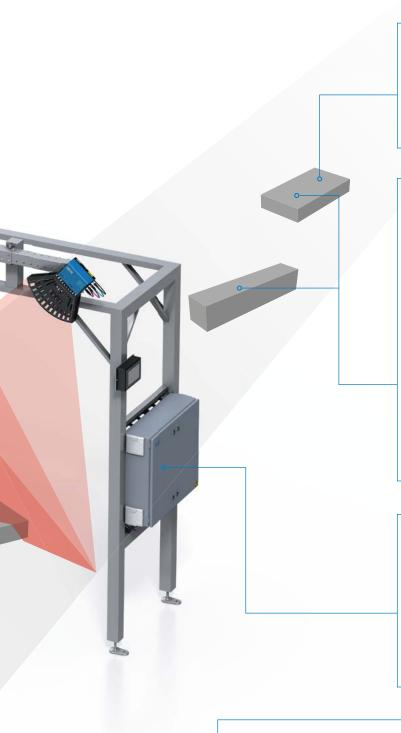




Higher legal-for-trade rate thanks to touching/side-by-side functionality

- Inline detection and measurement of touching objects for billing purposes
- Singulation is no longer required



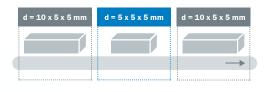


Measurement accuracy

- Precise dimensioning up to 5 mm x 5 mm x 2 mm (0.2" x 0.2" x 0.1")
- Flat objects such as book and letter deliveries with a height of at least 20 mm can be measured for billing purposes

Increased dimensioning rate thanks to dynamic scale value switchover

- Allows automatic switching of defined tolerances based on the object dimensions, e.g., switching between smaller parcels with a scale value of 5 x 5 x 5 mm and longer parcels with a scale value of 10 x 5 x 5 mm
- This results in an increased dimensioning rate and guarantees the suitability of the measurement results for billing purposes



Flexible software customization despite anti-tamper protection

- Separation of metrologically relevant software and application-specific software in the Sensor Integration Machine in the case of the certified VMS5x00 system variants
- No recertification required when the application-specific software component is modified, meaning that costs are reduced



Dynamic deformation detection

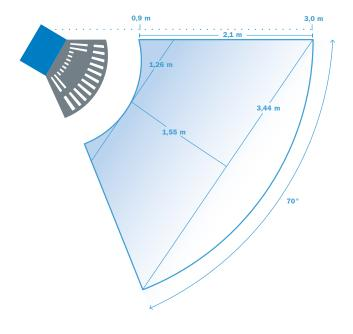
- Detection of deformations on all six sides of cuboid objects
- Deformations detectable down to 10 mm
- Two zones with individually configurable tolerance limits for the degree of deformation

5

THE HIGH PERFORMANCE EYE OF THE SYSTEM: THE LMS4000

More than half a million measuring points per second – the VMS4x00/5x00 systems utilize a 2D LiDAR sensor with an especially high measurement point density to determine the object dimensions.

The LMS4000 measures objects quickly and precisely, independent of their shape, color or surface quality.



Controlling and reducing data transmission in a targeted manner

- The laser scanner can be switched on and off via photoelectric sensors or software commands
- This ensures data is only generated when objects are actually to be measured

Measurement method

- The continuous-wave measurement method is based on the principle of phase correlation
- The sensor emits a continuous laser beam; when the beam hits an object, it is reflected back onto the receiver of the laser scanner
- The resultant phase delay between the emitted and received beam is used to determine the distance

Measurement field width

• Objects with a height of 1 m can be measured consistently by the LMS4000 across a width of 2.6 m. For 2 m high objects, the measuring field width can be up to 1.4 m

Extending the measuring range

- Using multiple laser scanners prevents shadowing effects and allows for larger measurement fields
- The motors of the rotating mirrors are synchronized to ensure the devices do not mutually interfere with one another

Digital filters for increased performance

- Digital filters for pre-processing and optimizing the measured values increase the performance of the LMS4000 even further
- This enables the laser scanner to be directly tailored to the relevant application
- Faults are reliably prevented, and data quantities optimized for downstream processes





www.sick.com/LMS4000

PRECISE OBJECT MEASUREMENT AT VERY HIGH SPEEDS



Product description

The VMS4x00/5x00 track and trace system is ideal for challenging applications in the field of non-contact dynamic measurement as well as position determination and deformation detection for objects on a diverse range of conveyor systems. The smallest cuboid that fully encloses the object is precisely determined using one or several laser-based measuring heads, virtually regardless of

At a glance

- Measurement accuracy up to 5 mm x 5 mm x 2 mm
- Object sizes up to 5,500 mm x 1,600 mm x 1,100 mm
- Conveying speeds up to 4.0 m/s

Your benefits

- Increased throughput thanks to non-contact, dynamic measurement of objects virtually regardless of their shape
- Optimizes material handling processes and the use of vehicle and storage capacities
- Increased sales thanks to validated revenue recovery of freight costs
- Material flow optimization through inline object measurement

the shape of the object. When using a certified system, the dimension data of the objects can be used for billing purposes. The system variant for deformation control detects even the smallest deformations on any of the six sides of cuboid objects and provides a perfect monitoring tool to check objects during goods receipt and storage.

- Certified according to MID, NTEP (OIML), MC and NMI
- Option of output as point cloud
- Dynamic scale value switchover
- Detection of 10 mm or larger deformations on all six sides
- Increased system availability and reduction in operating costs thanks to short MTTR
- Flexible and individual software customization despite anti-tamper protection
- Quality inspection of all six sides of moving cubic objects

🛞 mid 🤇 E

Additional information

8

Detailed technical data9
Ordering information 11
Type code 12

www.sick.com/VMS4x00_5x00

For more information, simply enter the link or scan the QR code and get direct access to technical data, CAD design models, operating instructions, software, application examples, and much more.



Detailed technical data

The exact device specifications and performance data of the product may deviate from the information provided here, and depend on the application in which the product is being used and the relevant customer specifications.

General notes

	VMS4100 / VMS5100	VMS4200(-x) / VMS5200(-x) MID	VMS4300 / VMS5300	VMS4400 CV
Items supplied	1 x SIM2000 Con- troller 1 x encoder 1 x LMS4000 head 1 x photoelectric sensor (optional) Connection cables, holders, and frame options depending on the application 1 x display (depend- ing on type)	1 x display 1 x SIM2000 Con- troller 1 x SIM2000 dimension controller (optional for high throughput) 1 x alibi memory 1 x Array photoelec- tric sensor 2 x LMS4000 head 1 x photoelectric sensor (optional) Connection cables, holders, and frame options depending on the application 1 x encoder (depend- ing on type)	1 x SIM2000 Con- troller 1 x encoder 3 x LMS4000 head 1 x photoelectric sensor (optional) 1 x APU8520 Connection cables, holders, and frame options depending on the application 1 x display (depend- ing on type)	LMS (4x) SIM APU8520 Encoder (optional) Brackets, conection cables, frame (cus- tomized)

Features

	VMS4100/ VMS5100	VMS4200(-x) / VMS5200(-x) MID	VMS4300 / VMS5300	VMS4400 CV		
Industries	Courier, express, parcel, and postal Retail and warehousing					
Products by tasks	Dimensioning					
Applications	Object measure- ment (non-contact, dynamic) Volume measurement Position measure- ment Checking object dimensions Package sorting Master data acqui- sition	Object measure- ment (non-contact, dynamic) Volume measurement Position measure- ment Checking object dimensions Parcel and flats sorting Master data acquisi- tion (depending on type)	Object measure- ment (non-contact, dynamic) Volume measurement Position measure- ment Checking object dimensions Parcel and flats sorting Master data acqui- sition	Object measure- ment (non-contact, dynamic) Volume measurement Position measure- ment Deformation detec- tion		
Laser class	2, with laser protection cover					
Legal-for-trade	- / 🖌 (depending on type) -					
Conveyor type	Conveyor belt	Cross belt Conveyor belt (de- pending on type)	yor belt (de-			

Performance

	VMS4100/ VMS5100	VMS4200(-x) / VMS4300 / VMS5200(-x) MID VMS5300		VMS4400 CV
Transport speed	≤ 0.1 m/s 3 m/s, start-stop operation possible	≤ 0.1 m/s 4 m/s, start-stop operation possible (depending on type) ≤ 0.1 m/s 2.5 m/s, start-stop operation possible		Start-stop operation possible
Maximum object size	5,500 mm x 1,200 mm x 1,100 mm 216 " x 47 " x 43 "	2,500 mm x 5,500 mm x 1,600 mm x 1,600 mm x 1,100 mm 1,250 mm 98 " x 63 " x 43 " 216 " x 63 " x 43 " 5,500 mm x 1,600 mm x 1,100 mm 216 " x 63 " x 43 " (depending on type)		2,000 mm x 1,000 mm x 1,000 mm 80 " x 40 " x 40 "
Minimum object size	50 mm x 50 mm x 20 mm 2 " x 2 " x 1 "	50 mm x 50 mm x 50 mm x 50 mm x 50 mm 20 mm 2 " x 2 " x 2 " 2 " x 2 " x 1 " 50 mm x 50 mm x 20 mm 20 mm 2 " x 2 " x 1 " 60 mm 2 " x 2 " x 1 " 60 mm 2 " x 2 " x 1 " 60 mm 2 " x 2 " x 1 "		200 mm x 100 mm x 100 mm 8 " x 4 " x 4 "
Minimum object distance	50 mm, touching/ Side-by-side possible	50 mm 0 mm, 50 mm, De- pending on operating mode		> max. object height incl. max. deforma- tion on the top side
Accuracy of object coverage	± 5 mm x ± 5 mm x ± 2 mm ± 0.2 " x ± 0.2 " x ± 0.1 "	$\geq 5 \text{ mm } x \geq 5 \text{ mm } x$ $\geq 5 \text{ mm}$ $\geq 0.2 \text{ " } x \geq 0.2 \text{ " } x$ $\geq 0.2 \text{ " } x \geq 0.2 \text{ " } x$ $\geq 0.2 \text{ " } x \pm 5 \text{ mm } x \pm 5 \text{ mm } x$ $\pm 2 \text{ mm}$ $\pm 0.2 \text{ " } x \pm 0.2 \text{ " } x$ $\pm 0.1 \text{ " } (depending on type)$	± 5 mm x ± 5 mm x ± 2 mm ± 0.2 " x ± 0.2 " x ± 0.1 "	Only valid for dimensioning, not for deformation mea- surements. $\pm 0.2 " x \pm 0.2 " x$ $\pm 0.2 "$
Minimum detectable deformation	-	-10 mm ¹⁾		
Certification	MID (OIML) NTEP on request	-		
Dynamic scale value	V			-
Maximum latency time data output	-			1 s
Side-by-side	v - v		-	
Touching objects	v	-	v	-
Deformation detection	-			

¹⁾ (from enveloping box), no specification on achievable accuracy for measrued deformations, no distinction between convex and concave deformation structure, holes cn not be detected.

Interfaces

	VMS4100/ VMS5100	VMS4200(-x) / VMS5200(-x) MID	VMS4300 / VMS5300	VMS4400 CV	
Fieldbus, industrial network	Ethernet-based or seria	al RS232, 422, 485			
Optical indicators	1, display 1, optional				
Output data	XML ASCII Customer protocol				
Configuration interface	Ethernet SOPAS Engineering Too	bl		Ethernet: SOPAS Engineering Tool	

Mechanics/electronics

	VMS4100/ VMS5100	VMS4200(-x) / VMS5200(-x) MID	VMS4300 / VMS5300	VMS4400 CV
Enclosure rating	IP20 (DIN 40050)			IP54 (EN60529)
Supply voltage	230 V AC 100 V AC 264 V AC	230 V AC 100 V AC 264 V AC (depending on type)		100 V AC 264 V AC
Mains frequency	50 Hz 60 Hz			

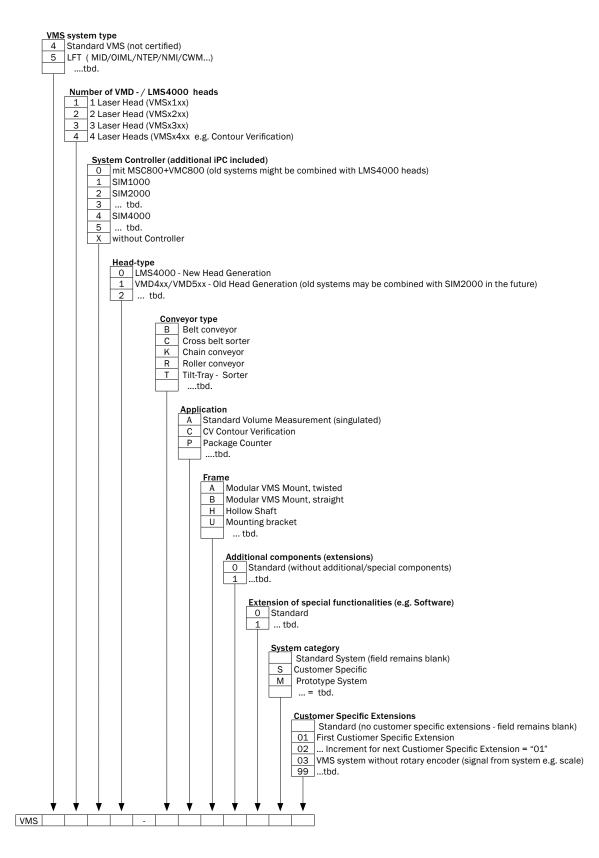
Ambient data

	VMS4100/ VMS5100	VMS4200(-x) / VMS5200(-x) MID	VMS4300 / VMS5300	VMS4400 CV
Ambient temperature, operation	-10 °C +50 °C			
Ambient temperature, storage	-20 °C +70 °C			
Permissible relative humidity	95 %, Non-condensing	< 90 %, Non-con- densing		
Electromagnetic compatibility (EMC)	EN 61000-4-2:2009, E	EN 61000-4-3:2011, EN	61000-4-4:2013, EN 6	1000-4-11:2005
Object remission	$10\ \%$ 200 %, based on Kodak White Paper and red light laser), non-glossy (e.g. tape)			
Shock load	EN 60068-2-65, -27, -29, -64			
Vibration load	EN 60068-2-65, -27, -	-29, -64		
Requirements conveyor	Straight and level conveyors with a uniform and level sur- face (in the measure- ment location area)	The cross belt con- veyor system must run straight with no deviations (in the measurement loca- tion area) / Straight and level conveyors with a uniform and level surface (in the measurement loca- tion area) (depending on type)	Straight and level conveyors with a uniform and level sur- face (in the measure- ment location area)	Minimum 40 mm ± 2 mm conveyor gap, conveyor segments with synchrnized speed (max. 0,1% deviation reference to the max. object leng- ht), levelized conveyor segments (smooth object transitions)

Ordering information

Transport speed	Accuracy	Certification	Deformation detection	Touching objects	Side-by-side	Туре	Part no.
≤ 0.1 m/s	± 5 mm x	-	-	v	~	VMS4100	On request
3 m/s, start- stop operation possible	± 5 mm x ± 2 mm ± 0.2 " x ± 0.2 " x ± 0.1 "	MID (OIML), NTEP on request	-	V	~	VMS5100 MID	On request
0.5 m/s 4 m/s	$\geq 5 \text{ mm x}$ $\geq 5 \text{ mm x} \geq 5 \text{ mm}$ $\geq 0.2 \text{ " x} \geq 0.2 \text{ " x}$	MID (OIML), NTEP on request	-	-	-	VMS5200-x MID	On request
7 -	≥ 0.2 ″	-	-	-	-	VMS4200-x	On request
≤ 0.1 m/s	± 5 mm x	-	-	-	-	VMS4200	On request
4 m/s, start- stop operation possible	± 5 mm x ± 2 mm ± 0.2 " x ± 0.2 " x ± 0.1 "	MID (OIML), NTEP on request	-	-	-	VMS5200 MID	On request
≤ 0.1 m/s	± 5 mm x	-	-	~	~	VMS4300	On request
2.5 m/s, start- stop operation possible	± 5 mm x ± 2 mm ± 0.2 " x ± 0.2 " x ± 0.1 "	MID (OIML), NTEP on request	-	V	V	VMS5300 MID	On request
Start-stop oper- ation possible	Only valid for dimensioning, not for deformation measurements. ± 0.2 " x ± 0.2 " x ± 0.2 "	-	v	-	_	VMS4400CV	On request

Type code



WORKING WITH SICK IN A DIGITAL WORLD

Making your digital business environment comfortable

Find a suitable solution in next to no time

- Online product catalog
- Application Solver
- Online configurators and selectors

My SICK is your personal self-service portal

- Open around the clock
- Clear product information
- Company-specific price conditions
- Convenience during the ordering process
- Document overview
- Availability and delivery times

Register now:

→ www.sick.com/myBenefits

Even more value

- Digital Customer Trainings
 → www.sick.com/c/g300887

SERVICES FOR MACHINES AND PLANTS: SICK LifeTime Services

Our comprehensive and versatile LifeTime Services are the perfect addition to the comprehensive range of products from SICK. The services range from product-independent consulting to traditional product services.



SICK AT A GLANCE

SICK is a leading manufacturer of intelligent sensors and sensor solutions for industrial applications. With more than 10,400 employees and over 50 subsidiaries and equity investments as well as numerous agencies worldwide, SICK is always close to its customers. A unique range of products and services creates the perfect basis for controlling processes securely and efficiently, protecting individuals from accidents, and preventing damage to the environment.

SICK has extensive experience in various industries and understands their processes and requirements. With intelligent sensors, SICK delivers exactly what the customers need. In application centers in Europe, Asia, and North America, system solutions are tested and optimized in accordance with customer specifications. All this makes SICK a reliable supplier and development partner.

Comprehensive services round out the offering: SICK LifeTime Services provide support throughout the machine life cycle and ensure safety and productivity.

That is "Sensor Intelligence."

Worldwide presence:

Australia, Austria, Belgium, Brazil, Canada, Chile, China, Czech Republic, Denmark, Finland, France, Germany, Great Britain, Hungary, Hong Kong, India, Israel, Italy, Japan, Malaysia, Mexico, Netherlands, New Zealand, Norway, Poland, Romania, Russia, Singapore, Slovakia, Slovenia, South Africa, South Korea, Spain, Sweden, Switzerland, Taiwan, Thailand, Turkey, United Arab Emirates, USA, Vietnam.

Detailed addresses and further locations → www.sick.com

