SCC Inc.

Technical Instructions

Document No. CPBK-1000

January 26, 2017

Cxx Series

CC... CF... and CJ... Couplings for use with SQM... Actuators



Description

Cxx... series couplings precisely connect Siemens SQM... actuators to a valve or damper.

Features


- Allow up to 3° of angular shaft misalignment to prevent actuator binding
- Allow up to 0.063" of parallel shaft misalignment to prevent side loads on the actuator and valve shafts
- High temperature versions available for FGR applications
- Will accommodate English shaft sizes from ¼" to 1"
- Will accommodate Metric shaft sizes from 10mm to 25mm
- Zero backlash, torsionally stiff
- Robust and flexible design
- Maintenance-free

Application

Cxx couplings connect Siemens actuators to a wide variety of valves and dampers. The flexible coupling design minimizes side loads on the actuator and valve shafts due to minor misalignment, which helps prevent actuator binding and improves control performance and reliability.

Product Part Numbers

For coupling part number identification only. Not all possible part number combinations are available. See Table 1 on the following page for available coupling part number combinations.



Page 2 SCC Inc.

Product Part Numbers (continued)

Beginning with the "Part Number Starts With" column and using the previous page as a guide, go from left to right across the table to select a coupling assembly.

Table 1: Available Coupling Assemblies

Specifications		Part Number					
Torque	Temperature	Part Number	Actuator Hub	-	Valve/Damper Hub		
Torque	Temperature	Starts With:	Actuator Hub		English	Metric	
140 in-lb	180°F	СС	E6RCA E6SCA M10DCA M10KCA		E4RSA E5RSA E6RSA E7RSA	M10RSA	
150 in-lb	425°F	CD		-	E8RSA E9RSA E10RSA	M12RSA	
340 in-lb	180°F	CF	E6SCA M10DCA	M10DCA	-	E5RSA E6RSA E7RSA E8RSA E9RSA	M12RSA
400 in-lb	425°F	СН	M10KCA M14KCB		E10RSA E12RSA E14RSA E16RSA	M18RSA	
800 in-lb	180°F	CJ M25KCA CK	- M25KCA		E8RSA E10RSA E12RSA		
	425°F				E14RSA E16RSA		

SCC Inc. Page **3**


Accessories

BR... Bracket Kits



Bracket kits are available to mount Siemens SQM... actuators to a wide range of dampers. See Document No. CPBK-2000 for more information.

VA... Valve Actuator Assemblies



Pre-built valve actuator assemblies can be ordered to ensure proper shaft alignment and engagement. Assemblies include the valve, actuator, coupling, and bracket which are configured, tested, and shipped as an assembly. Contact SCC Inc. for more information.

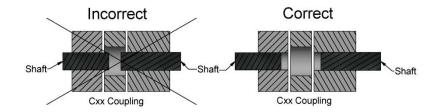
Specifications

•			
Physical characteristics	Fasteners	Alloy steel	
Physical characteristics	Body (all sizes)	Anodized aluminum	
	CC, CF, CJ standard bushings	Polymer	
	CD, CH, CK high-temp bushings	High-temp polymer	
	Weight – CC and CD	0.25 lbs. [113 g]	
	Weight – CF and CH	0.70 lbs. [318 g]	
Weight – CJ and CK		1.35 lbs. [612 g]	
0	Temperature - standard assembly	-20 to 180°F [-29 to 82°C]	
Operating environment	Temperature - high-temp assembly	-40 to 425°F [-40 to 218°C]	
	Max. angular misalignment	3°	
Max. parallel misalignment		0.063" [1.6 mm]	

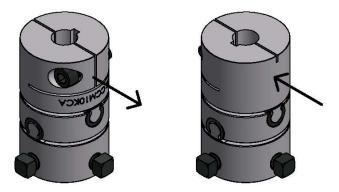
Page 4 SCC Inc.

Installation

 Neither the actuator shaft nor the valve / damper shaft should protrude into the center hub of the coupling (see below). See "Dimensions" for more information.



- When coupling actuators to round shafts, ensure the shaft is in the correct rotary position before tightening set screws.
- Once the proper rotary position of the valve / damper shaft relative to the actuator shaft is achieved, set screws and / or clamp bolts should be tightened to the proper torque. See "Dimensions" for appropriate tightening torques.
- Couplings must be used with actuator mounting brackets that do not permit shaft misalignment to exceed 3° angular and 0.063" parallel when actuator applies maximum torque to the valve / damper shaft. Cxx couplings transfer torque only. The actuator shaft will not act as an anchor point to brace a flexible bracket. See Document No. CPBK-2000 for more information on bracket kits.
- Every coupling ships as a complete assembly consisting of an actuator hub, midsection, and valve / damper hub. To switch between assembly options, slide one end hub out of engagement, rotate 180°, and slide the hub back for re-engagement (see below).



SCC Inc. Page **5**

Dimensions

CC... and CD... Model Couplings

Dimensions in inches; millimeters in brackets

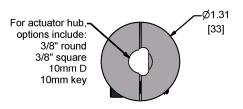
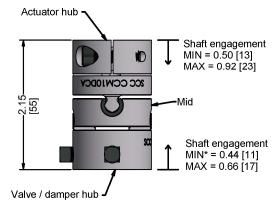
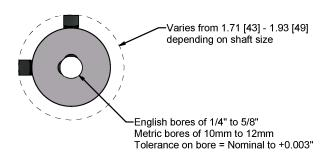


Table 2: CC... and CD... Coupling Fastener Tightening Torques

	•		
Size	Туре	Tightening Torque	Coupling Hubs
#8-32	Socket set screw	20 in-lb	1/4" round set screw hub
1/4-20	Square head set screw	180 in-lb	5/16" and larger round set screw hubs
#12-24	Socket head clamp screw	90 in-lb	All clamp hubs





*If mounting coupling on a 5/16" round valve / damper shaft, minimum shaft engagement is 0.50 [13]

Page **6** SCC Inc.

Dimensions (continued)

CF... and CH... Model Couplings

Dimensions in inches; millimeters in brackets

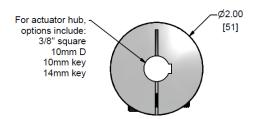
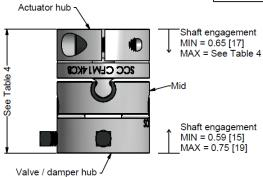


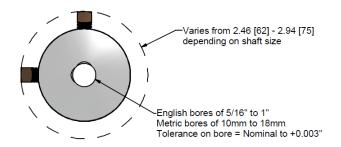
Table 3: CF... and CH... Coupling Fastener Tightening Torques

Size	Туре	Tightening Torque	Coupling Hubs
1/4-20	Square head set screw	180 in-lb	5/16", 3/8", and 7/16" round set screw hubs
5/16-18	Square head set screw	350 in-lb	All set screw hubs larger than 7/16"
5/16-24	Socket head clamp screw	150 in-lb	All clamp hubs

Table 4: CF... and CH... Coupling Length and Engagement

-	14mm keyed actuator shaft	Any other actuator shaft	
Max. shaft engagement	1.05 [27]	0.95 [24]	
Overall coupling length	2.67 [68]	2.57 [65]	





SCC Inc. Page **7**

Dimensions (continued)

CJ... and CK... Model Couplings

Dimensions in inches; millimeters in brackets

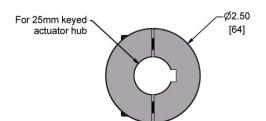
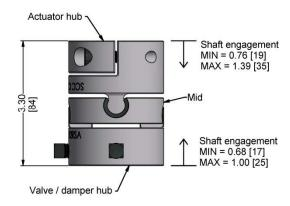
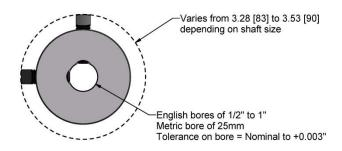


Table 5: CJ... and CK... Coupling Fastener Tightening Torques

Size	Туре	Tightening Torque	Coupling Hubs
3/8-16	Square head set screw	700 in-lb	All set screw hubs
5/16-24	Socket head clamp screw	150 in-lb	All clamp hubs





Information in this publication is based on current specifications. The company reserves the right to make changes in specifications and models as design improvements are introduced. Product or company names mentioned herein may be the trademarks of their respective owners. © 2009 SCC Inc.