Differential Pressure Switch for air, flue and exhaust gases

ΔΔ-Δ1...









Approvals

UL Recognized

- UL 353
- File # MH 16628

CSA Certified

- CSA C22.2 No. 14
- File # 201527

FM Approved

- Class 3510, 3530
- File # J.I. 1T7A8.AF

Commonwealth of Massachusetts Approved Product

- Approval code G3-0106-191
- Air pressure switch for differential, vacuum or pressure

Codes and Standards

This product is recommended for installations covered by but not limited to NFPA 85, NFPA 86, UL 795, CSD-1, ANSI Z83.4, ANSI Z83.18, ANSI Z21.13, CSA B149.1, CSA B149.3 and CSA B149.6.

DUNGS is an ISO 9001 manufacturing facility.



Description

AA-A1... differential pressure switches are compact pressure switches for automatic burner controls. Available with hose connections.

AA-A1... differential pressure switches are suitable for making and/or breaking a circuit when the medium pressure changes relative to the set point.

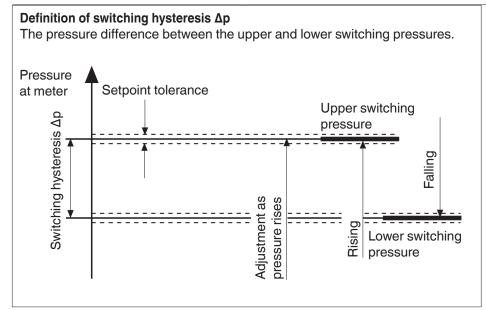
Application

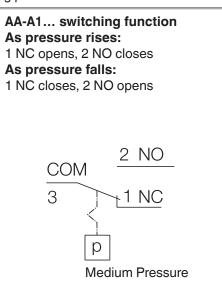
Differential pressure monitoring in firing, ventilation and air-conditioning systems. The AA-A1... can be used as a pressure, vacuum or differential pressure switch for air and non-aggressive gases. Not suitable for natural gas, propane, butane and other combustable gases.

AA-A1... SPDT differential pressure switch in pressure and vacuum ranges. The differential pressure acts via the diaphragm against the force of the setting spring on the micro-switch. The pressure switch operates without any auxiliary power.

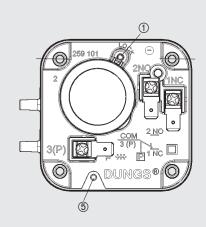
Specifications

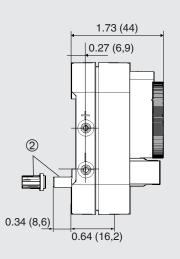
Max. operating pressure	1.5 PSI (103 mbar)						
Pressure connection	0.16" (4 mm) diameter hose connection						
Temperature range	Ambient / Medium: UL, FM -40 °F to +150 °F (-40 °C to +66 °C)						
	CSA -40 °F to +104 °F (-40 °C to +40 °C)						
	Storrage: $-40 ^{\circ}\text{F to} + 150 ^{\circ}\text{F} (-40 ^{\circ}\text{C to} + 66 ^{\circ}\text{C})$						
Materials	Housing: Polycarbonate						
	Switch: Polycarbonate						
	Diaphragm: NBR-based rubber						
	Switching contact: Silver (Ag)						
Electrical ratings	AC eff. min. 24 V max. 240 V						
-	DC min. 12 V max. 48 V						
Current ratings	AC 5 A resistive @ 240 VAC						
	AC 3 A inductive @ 240 VAC DC min. 20 mA @ 24 VDC DC max. 1 A @ 12 - 48 VDC						
Electrical connection	1/4 x 1/32" (6.3 x 0.8 mm) flat male terminals						
Enclosure rating Standard: No NEMA Type rating (no cover)							
	IP 20 with 262045 protection						
Setting tolerance	Tolerance as per specification						
Installation position	Any, as per specification. The setting point changes by approx. ± 0.2 in. W.C. if the mounting position is different than the setting position						

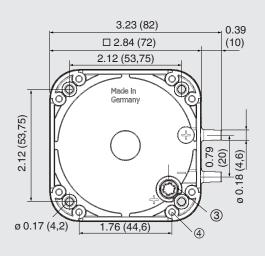




Dimensions inch (mm)

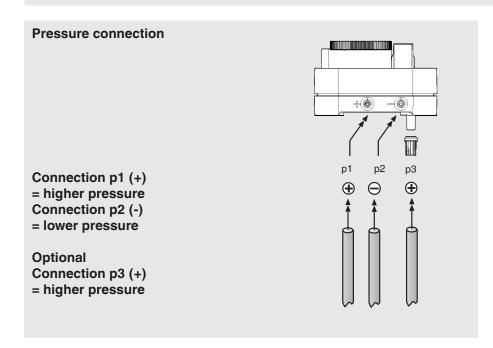






Height with cover: 1.73 (44 mm)

- ① optional switching point lock cheese had screw ø 3 x 0.55 (14 mm)
- ② optional sealing cap and connection p 3, ø 0.18 (4,6 mm)
- 3 Sealing face area for O-ring Ø 0.19 (4,87 mm) x 0.07 (1,8 mm) to DIN 3371
- 4 Blind hole 8 x Ø 0.15 (3,8 mm) deep
- ⑤ optionally Mounting of contact protection for cheese head screw ø 3 x 0.55 (14 mm)



AA-A1...



Туре	Version	Description	Order No. (1 piece)	Order No. (multi, 60 pied			y setting in. W.C.	Switching hysteresis in. W.C.
AA-A1-0	AA-A1-0-2	No cover	277329	279935	0).16 -	1.20	≤ 0.14
	AA-A1-0-3	No cover	277328		0).40 -	4.00	≤ 0.20
Accessorie	s for pressu	re switch	Order No.					
IP 20 Cover	(1 pcs)		262045				(27.5)	OUNGS.
Mounting pla	ate (1 pcs)		230301					
Screw ø 3 x	14 (2 pcs)		266045					
Klima-Set (D	ouct mounting	g kit)	258247					
Adapter ø 4/	6 (2 pcs)		266037		Ø 6 i	mm ∢		4 mm

We reserve the right to make any changes in the interest of technical progress.

Karl Dungs, Inc.
3890 Pheasant Ridge Drive NE
Suite 150
Blaine, MN 55449, U.S.A.
Phone 763 582-1700
Fax 763 582-1799
e-mail info@karldungsusa.com
Internet http://www.dungs.com/usa/

Karl Dungs GmbH & Co. KG P.O. Box 12 29 D-73602 Schorndorf, Germany Phone +49 (0)7181-804-0 Fax +49 (0)7181-804-166 e-mail info@dungs.com Internet http://www.dungs.com