# Keysight Technologies

E36300 Series

Triple Output Bench Power Supply

Data Sheet





# Power Your Next Insight

For more than 50 years, Keysight Technologies, Inc. DC power supplies have been changing the way engineers prove their design, understand the issues, and ensure product quality. On the bench, the triple output E36300 series is ready for your application. With low output ripple/noise and accurate voltage/current measurement, you can test with confidence—and power your next insight.

#### Get more for less

The triple output E36300 Series gives you the performance of system power supplies at an affordable price. There are three models available in the series:

E36311A: This 80 W model offers a simplified user experience and the lowest price of the series. Some of the key differences include channels 2 and 3 are configured in tracking mode only, USB interface only, 2-wire sensing. This model does not offer data logging, output sequencing, list mode and auto parallel/serial voltage or current boost.

E36312A: This 80 W model offers the complete feature set. Channel 2 and 3 are electrically isolated independent channels. Some of the key extended features include; USB, LAN and optional GPIB interface, 2 or 4-wire sensing, data logging, output sequencing, list mode, and auto parallel/serial.

E36313A: This 160 W model offers twice the current of the other models with the same extended feature set as the E36312A model

### **Features**

# Clean, reliable power

- Low output ripple and noise
- Excellent programming/readback accuracy
- Excellent line/load regulation: 0.01%
- 2-wire or 4-wire remote sense
- Over voltage, over current, and over temperature protection

# Convenient benchtop capabilities

- Three independent power supplies in one box
- Low acoustic noise
- Auto series/parallel connections
- Front and rear output terminal

# Intuitive and easy to use interfaces

- 4.3-inch LCD color display
- Color-coded channels
- Individual knobs for voltage and current
- E3631A code compatible
- LAN (LXI), USB and GPIB (optional)

### Advance characterization

- Data logging
- Output sequencing
- LIST mode
- Low current range measurement







E36311A 80W Triple Output Power Supply, 6V, 5A & ±25V, 1A, USB

E36312A 80W Triple Output Power Supply, 6V, 5A & 2X 25V, 1A, USB, LAN

E36313A 160W Triple Output Power Supply, 6V, 10A & 2X 25V, 2A, USB, LAN

# Confidently supply your DUT with clean, reliable power

Accurate voltage/current programming and readback capability provide excellent control on the power supply and power measurement. The low, normal mode noise specifications assure quality power for precision circuitry applications, enabling you to power your design with confidence. Besides the 0.01% load and line regulation, the E36300 Series can also maintain a steady output when power line and load changes occur, giving you more peace of mind. The built-in capability to measure low range current (<20mA) reduces the need for an external multimeter and simplifies the setup.

# Improved measurement accuracy with 4-wire sensing

To further improve the voltage regulation and measurement accuracy of the DC outputs, the E36312/13A models offer 4-wire sensing capability, also called remote sensing, on each of the rear terminals. Remote sensing permits the output module to monitor and regulate its output voltage directly at the DUT input terminals instead of the power supply's output terminals. Four wire sensing is particularly useful for compensating for the voltage drops in the power leads when using the higher output currents generated by the E36313A. For convenience, an internal relay controls switching between 2-wire mode (local sensing) and 4-wire mode (remote sensing) thus eliminating the need for shorting bars or jumpers commonly found on other bench power sources.

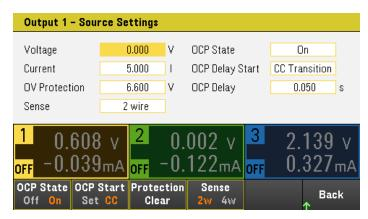


Figure 1. On E36312A or E36313A set 2-wire or 4-wire sensing for output 3 in just one click

Keysight understands that protecting your DUT is crucial to limit testing, so the E36300 Series includes Over Voltage Protection (OVP), Over Current Protection (OCP), and Over Temperature Protection (OTP) to prevent damage.

# Reduce space, cost and noise with convenient benchtop capabilities

All three outputs on the E36300 Series can be turned on and off independently, so you are essentially getting three power supplies in one instrument which saves cost on maintenance. It also saves space on the bench as you can power up multiple analog/digital circuitries or devices with a single instrument.

For even more voltage or current, Channel 2 and Channel 3 of the E36312/13A set series or parallel mode on the front panel to double the output voltage (up to 50 V) or current (up to 4 A) respectively.

The E36300 Series is one of the quietest power supplies in its class. It automatically lowers the fan speed under the load/no load condition to eliminate annoying acoustic noise through a thermal control circuit. At a typical noise level of less than 26 dBA under no load condition and less than 50 dBA under full load condition, it allows you to work in a quiet and undisturbed environment.




Figure 2. Auto-series operation to double the output voltage

# Simplify set up and operation with an intuitive and easy-to-use front-panel interface and connectivity

The 4.3-inch LCD color display shows the voltage and current of all three channels with different views. Color coding of the knobs, display and binding posts helps avoid setup and connection errors. Two individual knobs for voltage and current with rotary encoder control for precise setting and keypad allows quick adjustments and configurations in less time.

The E36312/13A also offer rear output terminals for easy wiring, which is ideal for both bench and system setup.



Figure 3. The E36312A and E36313A have rear output terminals for all channels

All models support operation via, SCPI (standard commands for programmable instruments) programming language, IVI (interchangeable virtual instruments) driver, Web Browser or BenchVue. The E36300A series is code compatible with the E3631A to assist in migration to a more modern power supply.

The E36311A ships standard with USB and the E36312/13A with both LAN and USB (GPIB optional).

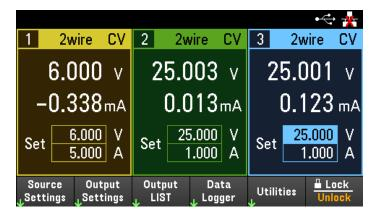


Figure 4. View all three outputs simultaneously.

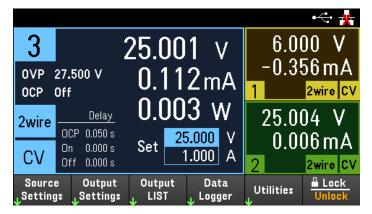


Figure 5. View details of a single channel including the measured power, OVP/OCP condition, and delays.

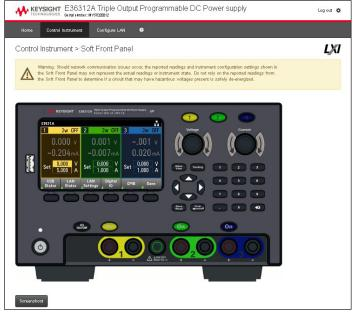


Figure 6 Control the power supply from anywhere with the web graphical user interface which is identical to operating the instrument front panel.

# Data logging and output sequencing for increased productivity (available on E36312/13A models only)

Emulating the normal behaviors of your power subsystems early in the design process, including controlling multiple power supply voltage sequences, measuring wide dynamic ranges of current, and varying the speed of the power supply voltage to reflect real circuit characteristics is critical your design's success. The E36312/13A offer additional capabilities for emulating and analyzing power behaviors.

Logging data is key to reviewing test set ups and repeating test conditions. The E36312/13A simultaneously logs data on all three DC outputs, both voltage and current measurements, spaced by a programmable sample period, to the large color display and a file. Export the data logger display in PNG, BMP file formats or export the time stamped data as a CSV file for reports and documentation. The built-in battery backup real time clock allows for proper time-stamping of logged data.



Figure 7. In Data Logger View, you can log data on multiple traces. Here the voltage of output 1, output 2 and output 3 are captured over 30 seconds

Simulate power problems or normal operation with either sequencing or list mode. Sequence each channel on the E36312/13A models individually to turn on or turn off with a delay. Generate complex sequences of output changes with rapid, precise timing synchronized with internal or external signals by using LIST mode.

Step	Voltage	Current	Time	BOST	EOST	
0	5.000	0.500	1.000	~	~	4
1	3.000	1.000	2.000		~	
2	1.000	0.300	1.000	~		
						,

Figure 8. Output sequencing and Output LIST mode setting

### BenchVue Control and Visualization

BenchVue software for the PC makes it simple to connect, control, and view Keysight power supplies simultaneously with other Keysight bench instruments without programming.

- Visualize the output of multiple power supplies simultaneously
- Log data, capture screen shots, and save a system state
- Recall a past state of your bench to replicate results
- Export measurement data in desired format fast
- Quickly access manuals, drivers, FAQs and videos
- Monitor and control your bench from mobile devices



BenchVue software application

# Which Model Is For You?

There are three models in the E36300 Series. The chart below compares the features set available in each model.

Feature	E36311A 80 W Economy Model	E36312A 80 W Full-Featured Model	E36313A 160 W High Current Model
Channels	Tracking Only	Fully Independent	Fully Independent
Electrically isolated channels	Not available	Standard	Standard
Remote Sensing	2 Wire Only	2 and 4-Wire	2 and 4-Wire
Auto series/parallel	Not available	Standard	Standard
Data Logging	Not available	Standard	Standard
Output Sequencing	Not available	Standard	Standard
List Mode	Not available	Standard	Standard
USB port for data logging/storage	Not available	Standard	Standard
Digital triggers	Not available	Standard	Standard
Rear output terminals	Not available	Standard	Standard
Earth ground reference at rear panel	Not available	Standard	Standard
Digital I/O port	Not available	Standard	Standard
Connectivity	USB	USB and LAN Standard, GPIB Optional	USB and LAN Standard, GPIB Optional
Recessed binding posts	Optional	Optional	Optional
Keypad locking	Standard	Standard	Standard
Benchtop lock	Standard	Standard	Standard

# Specifications

Performance specifications E36311A			E36312A			E36313A			
Power output		80 W		80 W		160 W			
DC output	1	2	3	1	2	3	1	2	3
rating (0 to 40°C)	0 to 6 V	0 to +25 V	0 to -25 V	0 to 6 V	0 to 25 V	0 to 25 V	0 to 6 V	0 to 25 V	0 to 25 V
	0 to 5 A	0 to 1 A	0 to 1 A	0 to 5 A	0 to 1 A	0 to 1 A	0 to 10 A	0 to 2 A	0 to 2 A
Series mode voltage		NA			50 V			50 V	
Parallel mode current	NA			2A			4A		
Load regulation ± (% of outp	out + offset)								
Voltage	<	0.01% +2 mV		< 0.01% +2 mV			< 0.01% +4 mV		
Current	< 1	0.01% +250 u <i>l</i>	4	<	0.01% +250 u	ıA	< (	0.01% +500 u	A
Line regulation ±(% of output	ıt + offset)						'		
Voltage	<	0.01% +1 mV			< 0.01% +1 m\	/	< 0.01% +1 mV		
Current	< 1	0.01% +250 u <i>l</i>	4	<	< 0.01% +250 uA		< 0.01% +500 uA		
Output ripple and noise (20	Hz to 20 MHz)						•		
Normal mode voltage	< 350 uVrms/2 mVpp		< 350 uVrms/2 mVpp		< 350 uVrms/ 2 mVpp	< 1 mVrms/ 5 mVpp			
Accuracy 12 months (25 + 5	°C)								
Programming accuracy ±(%	of output + offs	et)							
Voltage	0.1% +5 mV	0.05% -	+20 mV	0.03% +2 mV	0.03%	+5 mV	0.03% +3 mV		
Current	0.1% + 10 mA	0.1% +4 mA		0.04% +3 mA	0.04% +2 mA		0.05% +4 mA	0.04% +3 mA	
Readback accuracy ±(% of c	output + offset)				ı				
Voltage	0.1% +5 mV	mV 0.05% +10 mV		0.04% +2mV	0.04% +5 mV		0.04% +3 mV	0.03% +5 mV	
Current	0.1% +10 mA	0.1% +4 mA		0.04% +3 mA	0.04% +3 mA		0.05% +5 mA	0.04% +3 mA	
Low range current, 20mA	NA			0.25% +80 uA		0.25% +80 uA			
Load transient recovery time (Time to recover to within the		following a loa	d change fron	n 50% to 1009	6 and from 100	0% to 50% of f	full load)		
Voltage settling band		15 mV		15 mV		15 mV	30 mV	15 mV	
Voltage settling band (parallel mode)		NA			30 mV			30 mV	
Time					< 50 uS		,		

# Specifications continued

Typical characteristics	<b>E36311A</b> 80 W			<b>E36312A</b> 80 W			<b>E36313A</b> 160 W			
	1	2	3	1	2	3	1	2	3	
Resolution			'		'				'	
Programming remote	,			_	ı					
Voltage	0.5 mV	1.5 mV		0.36 mV	1.5 mV		0.36 mV	1.5 mV		
Current	0.5 mA	0.5 mA 0.1 mA			0.	1mA	0.6 mA	0.5 mA		
Readback remote										
Voltage	0.5 mV	1.5	5 mV	0.24 mV	1	mV	0.24 mV	1 n	nV	
Current	0.5 mA	0.1 mA		0.2 mA	160 uA	80 uA	0.2 mA	320 uA	160 uA	
Small current		NA		5 uA	1	uA	5 uA	1ι	AL	
Programming front panel	•									
Voltage		1 mV			1 mV			1 mV		
Current		1 mA			1 mA			1 mA		
Readback front panel	1						1			
Voltage	1 mV	10	) mV		1 mV			1 mV		
Current		1 mA			1 mA			1 mA		
Low range current, 20mA		NA			1uA		1uA			
Output ripple and noise (20	Hz to 20 MHz)						Į.			
Normal mode current	< 2mArms	< 500	) uArms	< 2 mArms	1 mArms	500 uArms	< 4 mArms	2 mArms	1 mArms	
Overvoltage protection (OVI								_		
Programming accuracy	0.20% +0.1 V				0.20% +0.4 V		0.20% +0.1 V	0.20% +0.4 V		
Activation time (average tim	e for the output	to start to dr	op after OVP o	or OCP conditio	n occurs)		1			
Overvoltage (OVP)	< 5 ms									
Overcurrent (OCP)					< 5 ms					
Command processing time	1									
, ,					< 10 ms					
Programming temperature of	coefficient per °C	C (% of outpu	t + offset)							
Voltage	0.01% +2 mV		0.01% +0.18 mV	0.01% +0.6 mV		0.01% +0.18 mV	0.01% +0.6 mV			
Current	0.02% +3 mA	0.02%	+0.5mA	0.01% +0.25 mA	0.01% +0.2 mA	0.01% +0.1 mA	0.01% +0.5 mA	0.01% +0.4 mA	0.01% +0.2 mA	
Readback temperature coef	ficient per °C (%	of output + o	offset)							
Voltage	NA		0.01% +20 uV	0.01% +40 uV		0.01% +20 uV	0.01% +40 uV			
Current		NA		0.01% +0.25 mA	0.01% +0.2 mA	0.01% +0.1 mA	0.01% +0.5 mA	0.01% +0.4 mA	0.01% +0.2 mA	
Remote sense (max. voltage	in load lead)									
		NA			1 V			1 V		
Up/down programming sett	ling time to withi	in 1% of total	excursion							
Up Full Load	11 msec	50	msec	11 msec	50 msec		15 msec	50 msec		
Up No load	10 msec	20	msec	10 msec	20 msec		15 msec	25 msec		
Down Full load	13 msec	45	msec	13 msec	45 msec		13 msec	45 msec		
Down No load	200 msec	400	msec	100 msec	150 msec		100 msec	150 msec		
Connectivity							·			
USB			USB/LAN Opt-GPIB			USB/LAN Opt-GPIB				

# Typical Characteristics

# Interface capabilities

**GPIB** SCPI - 1999, IEEE 488.2 compliant interface

LXI compliance Class C

USB 2.0 Requires Keysight IO Library version 17.2.208

10/100 LAN Requires Keysight IO Library version 17.2.208

# Digital control characteristics

Maximum +16.5 VDC/-5 VDC between pins (pin 4 is internally

voltage ratings connected to chassis ground).

Pins 1 and 2 as Maximum low-level output voltage = 0.5 V @ 4 mA

Fault output Maximum low-level sink current = 4 mA

Typical high-level leakage current = 1 mA @ 16.5 VDC

Pins 1 - 3 as Maximum low-level output voltage = 0.5 V @ 4 mA;

digital/trigger 1 V @ 50 mA; 1.75 V @ 100 mA

Maximum low-level sink current = 100 mA outputs

(pin 4 = common)Typical high-level leakage current = 0.8 mA @ 16.5

Pins 1 - 3 as Maximum low-level input voltage = 0.8 V digital/trigger Minimum high-level input voltage = 2 V Typical low-level current = 2 mA @ 0 V (internal

inputs and pin 3 as inhibit input 2.2 k pull-up)

(pin 4 = common) Typical high-level leakage current = 0.12 mA @

16.5 VDC

### Environmental conditions

Safety

Operating environment Indoor use, installation category II (for AC input), pollution degree 2

Operating temperature range 0 to 40°C

Storage temperature -20 to 70°C Relative humidity Up to 95% Altitude

Up to 2000 meters

Electromagnetic compatibility Compliant with EMC Directive

(2004/108/EC)

IEC 61326-1:2012/EN 61326-1:2013 Group 1 Class A Canada: ICES-001:2004

Australia/New Zealand: AS/NZS

South Korea KC mark UL 61010-1 3rd edition,

CAN/CSA-C22.2 No. 61010-1-12, IEC 61010-1:2010 3rd

edition

100, 115, or 230 V input (±10%), AC input

50/60 Hz, 250 VA for E36311A

and E36312A; 600 VA for E36313A

Net weight Refer to the table **Dimensions** Refer to the table

	E36311A	E36312A	E36313A
Weight	8.1 kg	8.3 kg	9.8 kg
Overall dimension (H x W x D)	145 x 216 x 364 mm	145 x 216 x 367 mm	145 x 216 x 367 mm
Net dimension (without feet, strap handle and GPIB module) (H x W x D)	133 x 213 x 364 mm	133 x 213 x 364 mm	133 x 213 x 364 mm

# Ordering Information

# Keysight E36300 Series power supplies

80 W DC power supply, triple-output, 6 V, 5 A and E36311A

±25 V. 1 A. USB

E36312A 80 W DC power supply, triple-output, 6 V, 5 A and

2x 25 V, 1 A, LAN, USB

E36313A 160 W DC power supply, triple-output, 6 V, 10 A and

2x 25 V, 2 A, LAN, USB

# Standard shipped accessory

AC power cord (based on destination country)

Connectors

E36311A - None E36312A/13A

Connector kit (P/N: E36312-89001)

- One 10 A, 3.5 mm female 4-pin terminal block connector

- One 12 A, 5 mm female 4-pin terminal block connector

- One 15 A, 5 mm female 8-pin terminal block connector

# Ordering options

Option 0E3 230 VAC ±10% Option 0EM 115 VAC ±10% Option 0E9 100 VAC ±10%

Option RBP Recessed binding posts, not upgradable

Option GPB GPIB module

Option UK6 Commercial calibration with test result data

Option SEC NISPOM and file security

BV0003B Power Supply Control & Automation

# Upgrade (post purchase)

E363GPBU GPIB user installable interface module for

E36312A. E36313A

### Rackmount kit

1CM116A Rack Mount Flange Kit with one flange bracket,

one half-module bracket

1CM104A Rack Mount Flange Kit with two flange brackets 1CM105A Rack Mount Flange Kit without handles and two

flange brackets

1CN107A Handle Kit with two front handles

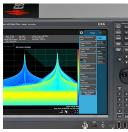
1CP108A Rack Mount Flange and Handle Kit with two

brackets and front handles

# **Evolving Since 1939**

Our unique combination of hardware, software, services, and people can help you reach your next breakthrough. We are unlocking the future of technology. From Hewlett-Packard to Agilent to Keysight.







#### myKeysight

#### myKeysight

#### www.keysight.com/find/mykeysight

A personalized view into the information most relevant to you.

#### http://www.keysight.com/find/emt\_product\_registration

Register your products to get up-to-date product information and find warranty information.

# KEYSIGHT SERVICES Accelerate Technology Adoption.

#### **Keysight Services**

#### www.keysight.com/find/service

Keysight Services can help from acquisition to renewal across your instrument's lifecycle. Our comprehensive service offerings—onestop calibration, repair, asset management, technology refresh, consulting, training and more—helps you improve product quality and lower costs.



#### Keysight Assurance Plans

### www.keysight.com/find/AssurancePlans

Up to ten years of protection and no budgetary surprises to ensure your instruments are operating to specification, so you can rely on accurate measurements.

#### **Keysight Channel Partners**

#### www.keysight.com/find/channelpartners

Get the best of both worlds: Keysight's measurement expertise and product breadth, combined with channel partner convenience.

www.keysight.com/find/e36300 www.keysight.com/find/e36311A www.keysight.com/find/e36312A www.keysight.com/find/e36303A www.keysight.com/find/e36300firmware For more information on Keysight Technologies' products, applications or services, please contact your local Keysight office. The complete list is available at: www.keysight.com/find/contactus

#### **Americas**

Canada (877) 894 4414 Brazil 55 11 3351 7010 Mexico 001 800 254 2440 United States (800) 829 4444

#### Asia Pacific

1 800 629 485 Australia 800 810 0189 China 800 938 693 Hong Kong India 1 800 11 2626 Japan 0120 (421) 345 080 769 0800 Korea Malaysia 1 800 888 848 Singapore 1 800 375 8100 0800 047 866 Taiwan Other AP Countries (65) 6375 8100

#### Europe & Middle East

For other unlisted countries: www.keysight.com/find/contactus (BP-9-7-17)

Opt. 3 (IT)

0800 0260637



United Kingdom

#### www.keysight.com/go/quality

Keysight Technologies, Inc. DEKRA Certified ISO 9001:2015 Quality Management System

