

Combi oven

Project ______ Item _____ Quantity _____ FCSI section _____ Approval _____ Date _____

Convotherm maxx pro easyDial

10.20

10+1 Shelves GN 2/1

- Electric
- Boiler
- Right-hinged door





Key features

- Natural Smart Climate[™] (ACS+) cooking methods: Steam, Combisteam, Convection
- Natural Smart Climate[™] (ACS+) with extra functions:
 - Crisp&Tasty 5 moisture-removal settings
 - BakePro 5 levels of traditional baking
 - HumidityPro 5 humidity settings
 - O Controllable fan 5 speed settings
- easyDial: all functions are set in one operating level
- Semi-automatic cleaning system
- HygieniCare
- USB port integrated in the control panel
- TriColor indicator ring indicates the current operating status
- Steam generated by high-performance boiler outside the oven cavity
- LED lighting in the oven cavity
- · Appliance door with triple glazing, right-hinged

Standard features

- Cooking methods:
 - Steam (30-130°C) with guaranteed steam saturation
- Combi-steam (30-250 °C) with automatic moisture control
- Convection (30-250 °C) with optimized heat transfer
- Operation of easyDial user interface:
 - O Central control unit, Convotherm-Dial (C-Dial)
 - Digital display
- Climate Management
 - Natural Smart ClimateTM (ACS+), HumidityPro, Crisp&Tasty
- Quality Management
 - $\circ\quad$ Airflow Management, BakePro, Multi-point core temperature probe
- Production Management
 - $\circ\quad$ 99 cooking profiles each containing up to 9 steps
 - HACCP data storage
 - USB port
 - Regenerating function regenerates products to their peak level
 - Preheat and cool down function

Standard features

- Cleaning Management:
 - Semi-automatic cleaning system
- HygieniCare:
- Hygienic Handles
- Design:
 - Unit door with triple glazing, safety latch, sure-shut function, venting position, right-hinged and LEDs for oven cavity lighting
 - Steam generation by means of a boiler
 - Adjustable appliance feet, from 100 mm to 125 mm
 - Multi-point core temperature probe
 - Integrated recoil hand shower

 ϵ





Options

Accessories

Convotherm maxx pro easyDial

- **1**0.20
 - 10+1 Shelves GN 2/1
- Electric
- Boiler
- Right-hinged door





Key features

- Natural Smart Climate[™] (ACS+) cooking methods: Steam, Combisteam, Convection
- Natural Smart Climate[™] (ACS+) with extra functions:
 - Crisp&Tasty 5 moisture-removal settings
 - O BakePro 5 levels of traditional baking
 - HumidityPro 5 humidity settings
 - O Controllable fan 5 speed settings
- easyDial: all functions are set in one operating level
- Semi-automatic cleaning system
- HygieniCare
- USB port integrated in the control panel
- TriColor indicator ring indicates the current operating status
- Steam generated by high-performance boiler outside the oven cavity
- LED lighting in the oven cavity
- · Appliance door with triple glazing, right-hinged

Options

- Cleaning Management ConvoClean: Fully automatic cleaning system, with optional single-dose dispensing
- Disappearing door more space and greater safety at work (see separate datasheet)
- Marine version (see separate datasheet)
- Prison version
- Ethernet interface (LAN)
- Available in various voltages
- Sous-vide probe, external connection
- Core temperature probe, external connection

Accessories

- ConvoLink HACCP and cooking profile management PC software
- ConvoVent 4 condensation hood with grease filter
- ConvoVent 4+ condensation hood with grease and odour filter
- Signal tower external operating-state indicator
- Banquet system (optionally as a package or individually): Plate rack, mobile shelf rack, transport trolley, thermal cover
- Stands in various sizes and designs
- Racks, choice of GN or BM versions (BM = standard baking sheet size)
- Stacking kits
- Care products for the ConvoClean fully automatic cleaning system (multiple and single-dose dispensing)

9769363_00 ENG_GBR 06/21, © 2021 Welbilt. Continuous improvements to the product may mean changes to the specification are made without explicit mention

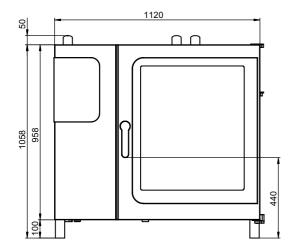


Dimensions

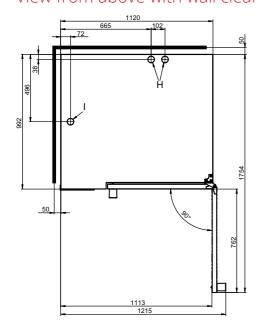
Weights

Views

Front view



View from above with wall clearances



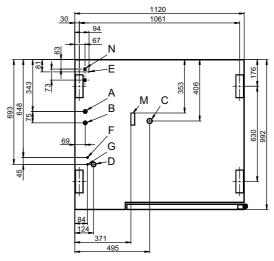
Installation instructions

Absolute tilt of unit in operation*	max. 2° (3.5%)
Clearance from heat sources	min. 500 mm
Recommended clearance for service, left side of unit	min. 500 mm

* Adjustable feet included as standard.

The combi oven must be set up with 3 sides free to provide access for cleaning. As an alternative, use a 150 mm high foot; on request.

Connection points



- A Water connection (for boiler)
- B Water connection (for cleaning, recoil hand shower)
- C Drain connection DN 50
- D Electrical connection
- E Equipotential bonding
- F Rinse-aid connection
- G Cleaning-agent connection
- H Air vent Ø 50 mm
- l Dry air intake ∅ 50 mm
- M Safety overflow 80 x 25 mm
- N RJ45 Ethernet port

Dimensions and weights

Dimensions including packaging		
Width x Height x Depth	1345 x 130	00 x 1140 mm
Weight		
Empty weight without options* / ac	cessories	189 kg
Weight of packaging		38 kg
Safety clearances**		
Rear		50 mm
Right		50 mm
Left (see installation instructions)		50 mm
Top***		500 mm

- * Weight of options 15 kg max.
- ** Required for functionality of appliance.
- *** Depends on type of air ventilation system and nature of ceiling.



Loading Electrical supply

Loading capacity

Max. number of food containers	
GN 1/1*	20+2
GN 2/1*	10+1
600 x 400** baking tray	16
Plates max. Ø 32 cm, Ring spacing 67 mm**	57
Plates max. Ø 32 cm, Ring spacing 80 mm**	48
Maximum loading weight	
GN 1/1 / 600 x 400	
Per combi oven	100 kg
Per shelf level	15 kg

- * Matching rack included as standard.
- ** Matching rack available as an accessory.

Electrical supply

3N~ 400V 50/60Hz*	
Rated power consumption	33.7 kW
Rated current	48.7 A
Fuse rating	50 A
RCD (GFCI), single-phase frequency converter	Type A/B
Recommended conductor cross-section	5G16
3~ 230V 50/60Hz*	
Rated power consumption	33.4 kW
Rated current	84.0 A
Fuse rating	100 A
RCD (GFCI), single-phase frequency converter	Type A/B
Recommended conductor cross-section	4G35
3~ 200V 50/60Hz*	
Rated power consumption	33.4 kW
Rated current	96.6 A
Fuse rating	100 A
RCD (GFCI), single-phase frequency converter	Type A/B
Recommended conductor cross-section	4G35
3~ 400V 50/60Hz*	
Rated power consumption	33.7 kW
Rated current	48.7 A
Fuse rating	50 A
RCD (GFCI), three-phase frequency converter	Туре В
Recommended conductor cross-section	5G16

 $[\]ensuremath{^{\star}}$ Connection to energy optimization system included as standard.



Water

Emissions

Water connection

Water supply

2 x G 3/4" fixed connection, optionally including connecting pipe (min. DN13 / 1/2")

Flow pressure 150 - 600 kPa (1.5 - 6 bar)

Appliance drain

Drain version Funnel drain with P-trap (recommended) or fixed connection

Type DN 50 (min. internal Ø: 46 mm)

min. 3.5% (2°)

Water quality

Slope for drain pipe

Water-supply connection A* for boiler,

Water-supply connection B* for cleaning, recoil hand shower

General requirements

Drinking water, typically hard water

General hardness**

4 - 20 °dh / 70 - 360 ppm /

7 - 35 °TH / 5 - 25 °e

pH value Cl- (chloride) max. 60 mg/l Cl₂ (free chlorine) max. 0.2 mg/l SO₄²⁻ (sulphate) max. 150 mg/l Fe (iron) max. 0.1 mg/l SiO₂ (silicate) max. 13 mg/l NH₂Cl (monochloramine) max. 0.2 mg/l Temperature max. 40 °C min. 20 µS/cm Electrical conductivity

Water consumption

Water-supply connections A, B	
Ø Consumption for cooking**	8.8 l/h
Max. water flow rate	15 l/min

^{**} Including water used for cooling the wastewater.

PLEASE NOTE: See diagram of connection points, page 2.

Emissions

Dissipated heat*	
Latent heat	4700 kJ/h / 1.31 kW
Sensible heat	5100 kJ/h / 1.42 kW
Waste water temperature	max. 80 °C
Noise during operation	max. 70 dBA

^{*} The dissipated heat values were measured as per DIN 18873-1 "Methods for measuring the energy use of equipment for commercial kitchens — Part 1". The type and frequency of appliance usage are decisive for the specification of an air conditioning and ventilation system. These values can be higher than the values indicated for dissipated heat. Guide values can be found in the technical literature, e.g. in VDI 2052.

Please consult your specialized design engineer for planning an air conditioning and ventilation system.

^{*} See diagram of connection points, page 2.

^{**} Despite compliance with the general hardness limits, non-hardness deposits may occur in certain cases. Measures must be coordinated with the technical service.



ACCESSORIES

(Please refer to the Accessories brochure for detailed information)

Stacking kit

Permitted combination 6.20 on 10.20

For a combination of two electric appliances

Select "Stacking kit for Convotherm 4 electric appliances"

For a combination of one electric appliance and one gas appliance in the stacking kit

Select "Stacking kit for Convotherm 4 electric appliances" if:

Bottom combi oven EB/ES
Top combi oven GB/GS

Select "Stacking kit for Convotherm 4 gas appliances" if:

Bottom combi oven GB/GS
Top combi oven EB/ES

ACCESSORIES

Condensation hood ConvoVent 4*

Electrical supply $\begin{tabular}{ll} Electrical supply & & & & & & & & \\ Rated voltage & & & & & & & \\ Rated power consumption & & & & & \\ 130-260 \ W & & & & & \\ \end{tabular}$

Rated current 1.0-1.9 A
Fuse rating 2.5 A

Dimensions excluding packaging

Width x Height x Depth 1122 x 240 x 1285 mm

Weight excluding packaging 96 kg
Safety clearance above** 500 mm

- * Condensation hoods specially designed for stacking kits are available.
- ** Depends on type of air ventilation system and nature of ceiling.

Condensation hood ConvoVent 4+*

Electrical supply

Rated voltage 1N~ 200-240V 50/60Hz

Rated power consumption 130-260 W
Rated current 1.0-1.9 A
Fuse rating 2.5 A

Dimensions excluding packaging

Width x Height x Depth 1122 x 373 x 1285 mm

Weight excluding packaging 119 kg
Safety clearance above** 500 mm

- $\boldsymbol{\ast}$ Condensation hoods specially designed for stacking kits are available.
- ** Depends on type of air ventilation system and nature of ceiling.

Please observe the following points:

- This document is to be used solely for planning purposes.
- Please refer to the Installation manual for further technical data and guidance on installation and positioning.

