Keysight Technologies U5850 Series True*IR* Thermal Imagers

Data Sheet



ECN 2015 Impact Award Winner Cooling and Thermal Management





Introduction

Find potential problems faster with the higher resolution and affordability of our True/R Series of thermal imagers. Only from Keysight¹ can you get a 320×240 fine resolution thermal imager with image logging and trending capability at a lower price than the typical 320×240 resolution thermal imager.

- Identify abnormalities faster with four times more in-camera fine resolution
- Stream, record and playback thermal images up to 8 frames per second with TrueIR Analysis and Reporting tool.
- Monitor temperature changes through image logging and temperature trending capabilities
- Ability to focus on objects as close as 10 cm away
- Compact, lightweight, ergonomic
- High temperature range (up to 1200 °C)
- Easy-to-use customizable color palette
- Configurable quick access buttons to easily change settings with one hand

Today's hottest imagers








Confidently detect problems with four times better resolution

Detect Abnormalities Sooner with Higher Resolution Thermal Images Within the Camera

Get more details with fine resolution

Fine resolution is a technology that restores the details originally inherent to the object while enhancing the resolution, at the same time minimizing fuzziness and noise. It is accomplished by performing sophisticated calculations on continuous multi-frames of the image — evaluated for misalignment caused mainly by hand tremor. The firmware then detects and corrects the information between images through one feature pixel.




Continuous multi-frames of low resolution images

Four times more resolution, noise eliminated

With fine resolution,

- Get an effective 320 x 240 pixels of radiometric JPEG IR image which is clearer and sharper.
- See fine details on objects as close as 10 cm, especially when measuring temperature on small components which are close to each other.
- With four times digital zoom, magnify a thermal image of a far-away object to quickly identify anomalies and to reveal even finer details.
- These are essential for industrial, building inspection, electronics, as well as medical research.








Figure 1. Samples of IR images

Image logging and temperature trending

Image logging is a capability that enable users to monitor the performance of their object or DUT at a specified interval. Users performing temperature profiling of their design or performing equipment failure analysis will find this feature useful, especially with the easy to use TrueIR Analysis and Reporting tool.

With this PC software, users can import, analyze, edit and present their thermal images to their clients swiftly.

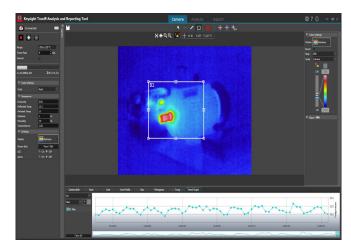
Stream, record, playback and analyze thermal images

With the enhanced True/R Analysis and Reporting Tool, users are able to stream live thermal images from a PC. This feature is especially useful for monitoring DUT's performance and perform equipment failure analysis. Now you can easily record thermal image up to 8 frames per second and simply playback the recorded video to perform detailed analysis and generate report.

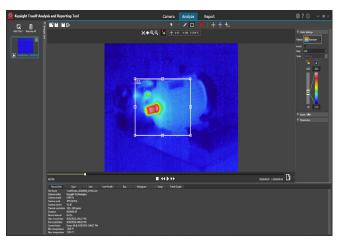


TrueIR Analysis and Reporting Tool

Download from www.keysight.com/find/TrueIR_ART



Stream and record video up to 8 frames/s



Playback video and perform detailed analysis

Front and Back Panels

Front panel





SD memory card slot



Infrared (IR) image camera lens (with shutter)

Focus adjustment ring

Camera trigger key



Flash light Laser pointer

Visible image camera

Specification

Specifications are warranted in the temperature range of 0 to 40 $^{\circ}$ C and after 2 minutes of power up, unless otherwise noted. Supplemental characteristics — which are not warranted, but are descriptions of performance — are determined either by design or testing.

Performance specifications

Parameter	Specification			
	U5855A	U5856A	U5857A	
Basic performance				
Temperature measurement range	-20 ~ 350 °C	−20 ~ 650 °C	−20 ~ 1200 °C	
Range 1:	–20 to 120 °C	-20 to 120 °C	–20 to 120 °C	
Range 2:	0 to 350 °C	23 to 650 °C*	0 to 350 °C	
Range 3:	NA	NA	250 to 1200 °C **	
		Note *: Lower limit temperature at 0°C, Guaranteed lower temperature at 23°C.	Note **: Lower limit temperature at 0°C, Guaranteed lower temperature at 250°C	
Thermal sensitivity				
Range 1:	0.07 °C (at 30 °C)	0.07 °C (at 30 °C)	0.07 °C (at 30 °C)	
Range 2:	0.1 °C (at 30 °C)	0.5 °C (at 30 °C)	0.1 °C (at 30 °C)	
Range 3:	NA	NA	0.5 °C (at 250 °C)	
Accuracy ¹	± 2 °C or ± 2% (whichever is grea At 0 ~ 40 °C ambient temperatur			
Detector type	Uncooled focal plane array (α-Si)			
Detector resolution	160 × 120			
Fine resolution (in-camera)	320 × 240 (IR pixels)			
Spectral range	8 to 14 μm			
Frame rate	9 Hz			
Field of view (FOV)	28 ° (H) × 21° (V)			
Spatial resolution (IFOV)	3.1 mrad; 2.1 mrad (with fine res	olution)		
Focal distance	10 cm to infinity			
Focus mechanism	Manual focus			
Image processing and enhancement				
Correction parameters	Emissivity <ε>, reflected temperature <rt>, object distance <od>, ambient temperature <at>, relative humidity <hum>, transmission <t></t></hum></at></od></rt>			
Emissivity correction	0.1 to 1.0			
	Predefined emissivity table			
Digital zoom	Zoom ratio: 4x continuous			
Color palette - Different color palette for different models:	Rainbow, Iron, Hot Iron, Iris, Grayscale, Inverted Grayscale, Custom	Rainbow, Lava, Iron, Hot Iron, Iris, Olive, Medical, Grayscale, Inverted Grayscale, Custom	Rainbow, Lava, Iron, Hot Iron, Iris, Olive, Medical, Grayscale, Inverted Grayscale, Custom	
Camera mode	IR image, visible image, picture i	n picture, blend		
Measurements and alarm				
Measurements	Center spot, 3x movable spots, max/min tracking, delta temperature, 3x movable boxes (with min/max/avg)			
Color alarm	High/low temperature in all areas			
Alarm zones	Above/below/inside/outside			
Backgrounds	Hot white/Hot black			

^{1.} Minimum distance with accuracy, 10 cm to 50 cm: \pm 4 °C or \pm 4%.

Supplemental characteristics

Parameter	Specification		
Storage device	Supports up to 32 GB SDHC memory card with class 4 and above		
Image storage format			
Thermal Image	Radiometric JPEG		
Visible Image	JPEG		
Image logging	Logs IR, visible or fusion images at a defined interval (7 to 3600 seconds)		
State storage memory	Three user-configurable stored states		
Tagging/annotation	3 photo tags, note tag, note tag from template (downloadable from the Keysight Technologies, Inc. web site)		
1/0	USB 2.0 mass storage		
	NTSC/PAL via video RCA cable		
Language	English, French, German, Italian, Japanese, Korean, Portuguese, Russian, Spanish, Simplified Chinese, Traditional Chinese		
Built-in quick start tutorial	Available		

Product characteristics

Parameter	Specification	
Power supply		
Power adapter	Line voltage range: 50/60 Hz, 100 – 240 VAC (Auto/Universal voltage), 1.2 A MAINS supply voltage fluctuations not to exceed ± 10% of the nominal voltage Output voltage: 12 VDC, 3 A Installation Category I (Isolated ELV supply source — connected to MAINS through an AC/DC power adapter)	
Battery	Li-lon rechargeable battery, 7.4 VDC, 2500 mAh Operating time: 4 hours	
Display	3.5" TFT	
Visible camera	3.1 MP	
Built-in led torch	Available	
Laser pointer	Class 2	
Warm-up time	2 minutes	
Operating environment		
Temperature	–15 °C to 50 °C	
Humidity	Up to 95% RH at 40 °C	
Storage compliance		
Temperature	-40 °C to 70 °C	
Humidity	Up to 95% RH at 40 °C	
Altitude	Up to 2000 m	
Pollution degree	2	
Safety compliance	Laser safety: IEC 60825-1/EN 60825-1 (Laser Class 2) IEC 61010-1/EN 61010-1	
EMC compliance	IEC 61326-1/EN61326-1 CISPR11/EN55011, Group 1 Class A Canada: ICES/NMB-001: Issue 4, June 2006 Australia/New Zealand: AS/NZS CISPR 11	
Shock	Tested to IEC 60068-2-27 Ed. 3.0	
Vibration	Tested to IEC 60068-2-6	
Tripod mount thread	ISO 1222:2010 Standard screw thread, 1/4 - 20 UNC	
Drop test	2 m	
Protection class	2	
IP rating	IP 54	
Dimensions (W \times H \times D)	95 × 250 × 85 mm	
Weight	0.746 kg (with battery)	
Calibration cycle	1 year	

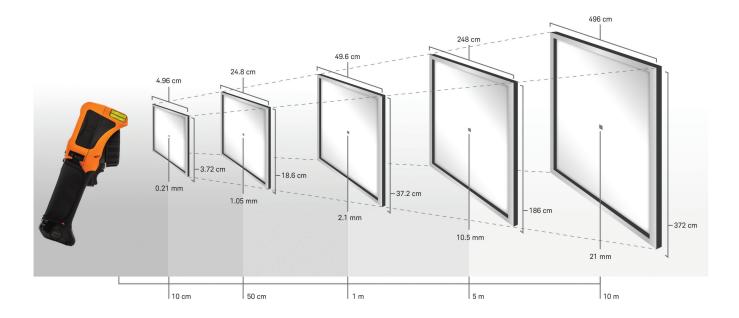


Figure 2. Relationship between the Field of View (FOV) and the distance to target

Ordering Information

Model number	Description	
U5855A	TrueIR thermal imager, 350 degree Celsius	
U5856A	TrueIR thermal imager, 650 degree Celsius	
U5857A	TrueIR thermal imager, 1200 degree Celsius	
	Description	
Option number	Description	
Option number U5855A-100	Description U5855A True IR thermal imager with 2-bay charger and additional battery	
•	•	





Standard shipped accessories

- Power adapter with power cord
- Rechargeable Li-Ion battery
- SD memory card
- Video RCA to RCA interface cable, 2 m
- USB standard-A to mini type-B interface cable, 1 m
- Hand strap
- Rugged, hard carrying case
- Quick start guide
- Certificate of calibration

Optional acc	Optional accessories				
U5751A	Power adapter (with power cord)				
U5752A	Rechargeable Li-Ion battery				
U5753A	External battery charger (2-bay)				
U5761A	Video RCA to RCA interface cable, 2 m				
U5762A	USB standard-A to mini type-B interface cable, 1 m				
U5771A	Rugged carrying case, hard				
U5772A	Hand strap, adjustable for right-handed and left-handed use				

Evolving Since 1939

Our unique combination of hardware, software, services, and people can help you reach your next breakthrough. We are unlocking the future of technology. From Hewlett-Packard to Agilent to Keysight.







myKeysight

myKeysight

www.keysight.com/find/mykeysight

A personalized view into the information most relevant to you.

www.keysight.com/find/emt_product_registration

Register your products to get up-to-date product information and find warranty information.

KEYSIGHT SERVICES Accelerate Technology Adoption. Lower costs.

Keysight Services

www.keysight.com/find/service

Keysight Services can help from acquisition to renewal across your instrument's lifecycle. Our comprehensive service offerings—onestop calibration, repair, asset management, technology refresh, consulting, training and more—helps you improve product quality and lower costs.



Keysight Assurance Plans

www.keysight.com/find/AssurancePlans

Up to ten years of protection and no budgetary surprises to ensure your instruments are operating to specification, so you can rely on accurate measurements.

Keysight Channel Partners

www.keysight.com/find/channelpartners

Get the best of both worlds: Keysight's measurement expertise and product breadth, combined with channel partner convenience.

www.keysight.com/find/truelRimager

For more information on Keysight Technologies' products, applications or services, please contact your local Keysight office. The complete list is available at: www.keysight.com/find/contactus

Americas

Canada (877) 894 4414 Brazil 55 11 3351 7010 Mexico 001 800 254 2440 United States (800) 829 4444

Asia Pacific

Australia 1 800 629 485 800 810 0189 China Hong Kong 800 938 693 India 1 800 11 2626 0120 (421) 345 Japan Korea 080 769 0800 Malaysia 1 800 888 848 Singapore 1 800 375 8100 Taiwan 0800 047 866 Other AP Countries (65) 6375 8100

Europe & Middle East

For other unlisted countries: www.keysight.com/find/contactus (BP-9-7-17)

Opt. 3 (IT)

0800 0260637



United Kingdom

www.keysight.com/go/quality Keysight Technologies, Inc. DEKRA Certified ISO 9001:2015 Quality Management System

