

Motorized Test Stand MX Series MX-500N/1000N/5000N

Achieves high repeatability with constant testing speed and position

Handles a wide range of test applications such as tension, compression and peel test

Offers overload prevention and force control function when connected with force gauge *







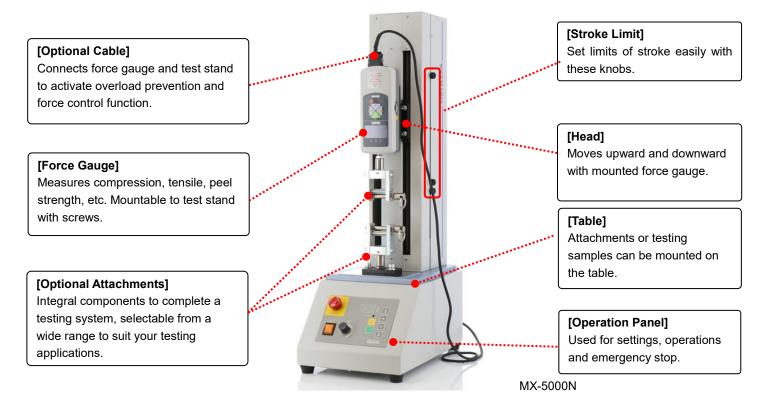
MX-5000N

Three Modes			
Manual mode	Single cycle mode	Continuous cycle mode	
The head moves when press and hold the button.	The head starts moving after press the button, and it returns automatically when it reaches travel limit.	The head repeats travelling between its upper and lower travel limit.	

^{*} Activated when ZTS/ZTA series force gauge and CB-508 cable are used together.



[Application Example and Configurations]



*Force gauge, optional attachments and optional cable are sold separately.

[Main Options]

Long stroke (-L)	Speed change (-V)	Speed and length meter (-E)
This option provides extended stroke.	This option changes the speed range.	This option displays the measuring
Useful when testing stretching	Useful for tests that require faster or	speed and travel distance of force
samples or testing for long distance.	slower speed condition.	gauge.



Specifications			
Model	MX-500N	MX-1000N	MX-5000N
lmage			5.
Capacity	500N	1000N	5000N
Speed	10-300mm/min	8-240mm/min	10-300mm/min
Max. Sample Height *1	Approx. 235mm	Approx. 420mm	Approx. 340mm
Stroke Limit	Controllable with upper and lower knob		
Measuring Modes	Manual mode, Single cycle mode, Continuous cycle mode		
Functions	Emergency stop, force control (*2), overload prevention (*2, *3)		
Operating temperature humidity	0 to +40 degree Celsius 35 to 70% (avoid condensation)		
Voltage	AC100 to 240V, 50/60Hz (Select from 100, 120 and 230V. Accessories are provided accordingly.)		
Power Consumption	50W		75W
Dimensions	See [Dimensions]		
Weight	Approx. 13kg	Approx. 24kg	Approx. 30kg
Accessories	Oper	ation manual, power cable, spare fu	ise, tools
	GF-1 (Grip mounting adaptor)	GF-2 (Grip mo	unting adaptor)
Available Options *4*5*6	-E: Speed and length meter -L: Extended stroke by 200mm -V60: Speed 2 to 60mm/min -V600: Speed 20 to 600mm/min -V1200: Speed 40 to 1200mm/min	-E: Speed and length meter -L: Extended stroke by 250mm -V120: Speed 4 to 120mm/min -V400: Speed 15 to 400mm/min -V600: Speed 20 to 600mm/min -V800: Speed 27 to 800mm/min -V1200: Speed 40 to 1200mm/min	-E: Speed and length meter -V150: Speed 5 to 150mm/min
Mountable Force Gauge *7	Mechanical Force Gauge: FB, PS Digital Force Gauge: DST, DSV,	S, PSM series	

^{*1} Max. sample height refers to the distance between the table and the tip of force gauge measuring shaft when the head is at the top. (MX-500N/MX-1000N: up to 1000N model of ZTS/ZTA series, MX-5000N: over 2500N model of ZTS/ZTA series is mounted.)

^{*6} Capacity is reduced as below by some speed change options.

Model	MX-500N	MX-1000N
-V400		500N
-V600	250N	500N
-V800		300N
-V1200	100N	200N

^{*7} Ensure to use within the capacity of force gauge and test stand regardless of the mountable models.

^{*2} ZTS/ZTA series force gauge and optional cable CB-508 are required.

^{*3} It does not guarantee complete protection against overloading.

^{*4} Add the option code after the model name to complete the model with options.

e.g. When adding long stroke option to MX-500N, the model becomes MX-500N-L.

^{*5} The deflection amount becomes larger when the option (-L) is selected.



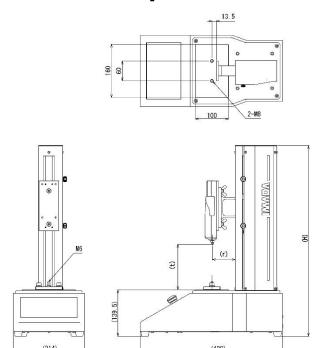
Related Products		
Digital Force Gauge ZTS/ZTA series	Digital Force Gauge DST/DSV series	Motorized Stand MX2 series
It offers precise measurement due to its high sampling rate up to 2000Hz. Use optional cable to control motion together with MX series.	Digital force gauge with excellent cost-performance capable to manage data with PC.	Measuring mode and speed can be set digitally. A variety of control functions can be activated by connecting a force gauge.
Software Force Recorder series	Optional Cable CB-508	
It is designed for data graphing with high accuracy when connected with digital force gauge ZTS/ZTA series.	Connects digital force gauge ZTS/ZTA series and test stand MX to activate overload prevention and force control function.	
Cast Max Max Cast Ca		

[Control Functions] Activated when ZTS/ZTA series force gauge and CB-508 are used together.

- -Overload Prevention: Prevents the sensor from getting damaged due to overloading.
- (It does not guarantee complete protection against overloading.)
- -Force control: Allows to set a force value to apply or to stop.



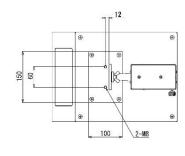
[MX-500N Dimensions]

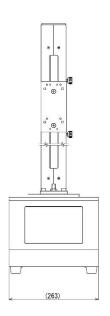


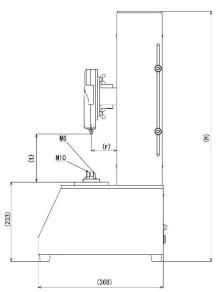
		MX-500N	MX-500N-L
	Н	573	773
r	With DST/DSV/ZTS/ZTA (2N to 500N) mounted		68
t	With DST/DSV (2N to 500N) mounted	260	460
	With ZTS/ZTA (2N to 500N) mounted	250	450

Unit: mm

[MX-1000N Dimensions]





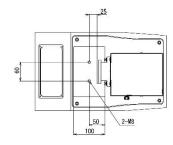


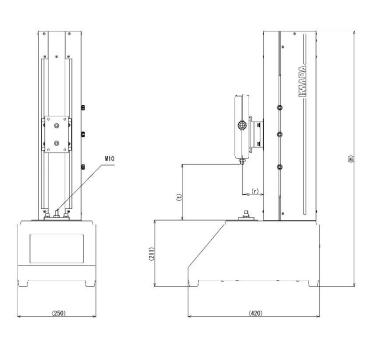
		MX-1000N	MX-1000N-L
	Н	903	1153
r	With DST/DSV/ZTS/ZTA		74
I	(2N to 1000N) mounted	/4	
	With DST/DSV mounted	430	680
t	With ZTS/ZTA (2N to	420	670
	1000N) mounted	420	

Unit: mm



[MX-5000N Dimensions]





		MX-5000N
	Н	816
r	With DST/DSV/ZTS/ZTA (2N to 1000N) mounted	69
	With ZTS/ZTA (2500N to 5000N) mounted	68
t	With DST/DSV mounted	345
	With ZTS/ZTA (2N to 1000N) mounted	340
	With ZTS/ZTA (2500N to 5000N) mounted	345

Unit: mm

[Cautions]

- Information in this document is subject to change without prior notice.
- This document is product descriptions and handling precautions, and do not guarantee various characteristics or safety.
- This product is designed for force measurement purpose only.
- Do not copy and use this content without authorization.
- A force gauge (sold separately) is required to use this product.
- Do not use this product in the environments including fierce temperature changes, high temperature, high humidity, near water, dusty place.

IMADA CO., LTD

99 Jinnoshinden-cho aza Kanowari Toyohashi Japan 441-8077

Tel: +81-(0)532-33-3288 Fax: +81-(0)532-33-3866 E-mail: <u>info@forcegauge.net</u>

Website: http://www.forcegauge.net/en/



Visit our website for more information on a wide range of product specifications, measurement applications and videos.