




# Surtronic® R-150







High speed roundness measurement systems for the bearings, automotive and precision industries

# Surtronic® R-150

# High speed roundness measurement system

# Bearings, automotive & precision industries



# World's highest throughput roundness system...



Incoming inspections



Final inspection before shipment



Process control on the production line



Checking large components and structures

# What can it measure...

The Surtronic® R-150 is ideally suited to measuring high volume production parts across a wide variety of industries including:

- Bearings Races, Balls, Needles and Rollers
- Automotive Valves, Con Rods, Pins and Brake discs
- Process Control Grinding, Turning, Milling and Honing











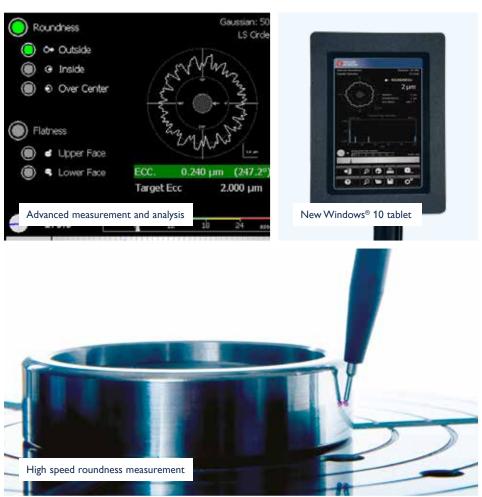














# Key features

# Speed - 3 parts/min. including set-up

The most important benefit these systems offer is speed. In precision industries as manufacturing volumes increase all too often the bottleneck is metrology.

High measurement throughput systems ensure higher sampling rates are achieved while also supporting increased manufacturing volumes.

### Ease of use - Touchscreen software

The X-sight touch screen software platform with intuitive navigation make the Surtronic® Roundness as easy to use as a SatNav or SmartPhone with everything you need at your fingertips.

### Robustness - Suitable for 24/7 operation

All systems are designed for constant 24 hour, 7 days a week use in demanding shop floor environments; manufactured using only the most durable and hard wearing materials.

### Precision - ±25 nm spindle accuracy

Although many times faster than traditional benchtop roundness systems there is no loss of precision or accuracy.

Full ISO compliant measurements can be taken with ±25 nm accuracy and 6 nm gauge resolution.

# Surtronic® R-150

# More than a measurement instrument...

# A new measurement concept

# Surtronic® R-150 powered by New Windows® 10 tablet

# The Surtronic® R-150 with Windows® 10 tablet allows for wireless data transfer to networks.

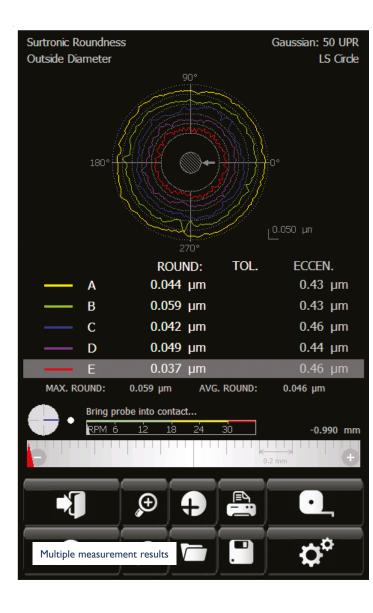
All measurement data can be saved with filetypes including PDF and PNG by using the easy to use software interface.

The Windows® 10 tablet with Gorilla Glass 3.0, is highly resistant to scratches and sharp contact damage. It provides up to a 4x improvement in scratch resistance when compared to other aluminosilicate glasses

# Easy to use software

# The icon-based user interface provides simple measurement and analysis.

- Developed in collaboration with key bearings, automotive and precision engineering companies
- · Large colour display, easy viewing of results
- Touch screen operation means every feature at your fingertips
- · Easy analysis setup with single button recall
- Advanced analysis packages for bearings and automotive applications



# Patented RapidCentre™

RapidCentre™ avoids valuable cycle time being lost on manual part centring. On most parts precision results are achieved following a very simple and fast loading procedure. Now roundness measurements can be made in less than 30 seconds including part loading, centring, measurement, analysis and results display!

# Accurate gauging

All systems incorporate Taylor Hobson's accurate and reliable Talymin gauge technology, delivering 6 nm resolution.

#### Accessories and standards

A full range of accessories and standards are available to support the instrument. These include Magnetic chuck, RapidCentre™, Glass hemisphere, Calibration set, Precision test cylinder, Cresting standard, Stylus kit, Flick standard (20 µm or 300 µm) and replacement air filter modules.

# Patented gauge orientation


Using Taylor Hobson's patented gauge orientation with its robust locking mechanism changing orientation from roundness to flatness or internal to external only takes a few seconds.



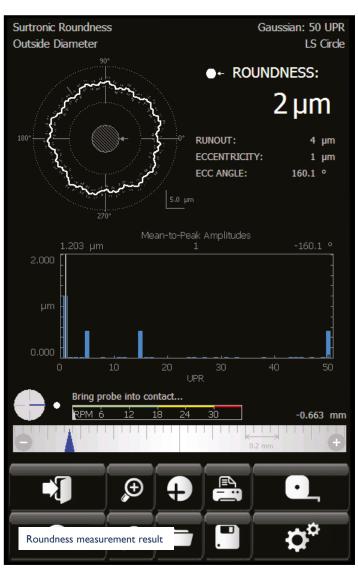
We have 15 Taylor Hobson roundness measuring instruments that help us maintain high throughput and the accuracies we require to ensure every one of our bearings is of the highest quality

99

Measurement Q/A Coordinator | Leading Global Bearings Manufacturer







# Precision measurement

# Ultra precision bearings are produced to the highest standards available.

They are used in industries with a necessity for critical tolerances, high speeds and reliable performance under demanding operating conditions. Ultra precision bearings are also used in safety-critical and harsh environment applications and industries such as:

- Automotive
- Hydraulics
- Medical

- Aerospace
- Optics
- Dental

- Bearings
- Industrial



# **Applications**

# Bearing components







Ball bearings Balls Needle and roller bearings

# Monitoring manufacturing




Grinding



Turning



Milling



Honing

# Join the roundness revolution

Whatever your industry or application if you need high speed roundness measurement we have it covered....



Roundness



Eccentricity



Squareness



Harmonic analysis



Flatness



Concentricity



Parallelism



Thickness variation

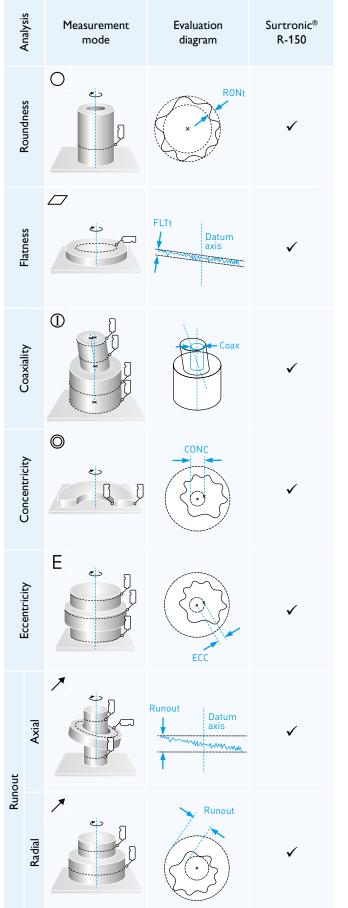


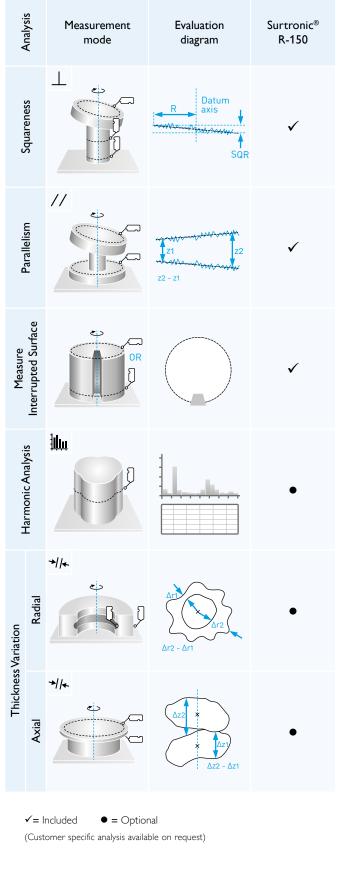
Coaxiality



Radial runout

# **Analysis**





# **Specification**

Measuring capacity		
Max. diameter	300 mm (11.8 in)	
Max. height	280 mm (11.0 in)	
Max. weight	20 kg (44 lbs)	
Spindle		
Speed of rotation	15 Rpm Max.	
Radial limit of error (departure from the LS circle)	± 25 nm @ 6 Rpm	
Gauge		
Range	2 mm (0.08 in)	
Resolution	6 nm (0.24 µin)	
Work table		
Diameter (standard)	125 mm (4.9 in)	
Diameter (accessory)	300 mm (11,8 in)	
Centering	± 1.25 mm (± 0.05 in)	
Levelling	30 arc minutes	
Height of neutral plane	51 mm (2.0 in)	
Filter		
Туре	None, Gaussian, Robust Gaussian, 2 CR-PC, Fourier	
Standard filter cut-offs	1–15 upr, 1–50 upr, 1–150 upr, 15–150 upr, 1–500 upr, 15–500 upr	
Special filters	User selectable & Bandpass	
Environmental conditions		
Operating temperature	10°C - 35°C (50°F - 95°F)	
Temperature / time gradient	< 2 °C per hour (< 3.6 °F per hour)	
Operating humidity	30% to 80% relative, non-condensing	
Storage	10% to 90% relative, non-condensing	
Free air flow rate	1.0 m / sec maximum steady (39.4 in / sec)	

System features		
Roundness / flatness	✓	
Coaxiality / eccentricity	✓	
Concentricity / radial runout	✓	
Squareness	✓	
Parallelism	✓	
Measure interrupted surfaces	✓	
Harmonic analysis	•	
Thickness variation	•	
Advanced harmonics	•	
Weight (without fixtures)		
Surtronic® R-150	40 kg	
Electrical (alternating supply, single phase with earth, 3-wire)		
Voltage	90 to 260 V	
Frequency	47 to 63 Hz	
Consumption (total system)	250 VA max, 160 W	
Air source requirements		
Max. source pressure	8.1 bar (120 psi)	
Min. source pressure	5.4 bar (80 psi)	
Air consumption	0.037 cu.m / min (1.3 cfm)	
Operating pressure	4.1 bar (60 psi)	
Filtering	5 μm (200 μin)	
Moisture content – dewpoint	2 °C (35.6 °F)	
Low Voltage Directive 2014/35/ELL EMC Directive 2014/30/ELL		

Low Voltage Directive 2014/35/EU, EMC Directive 2014/30/EU, Machinery Directive 2006/42/EC, RoHS Directive 2011/65/EU

Compliance to directives is demonstrated using applicable European standards and sections therein.

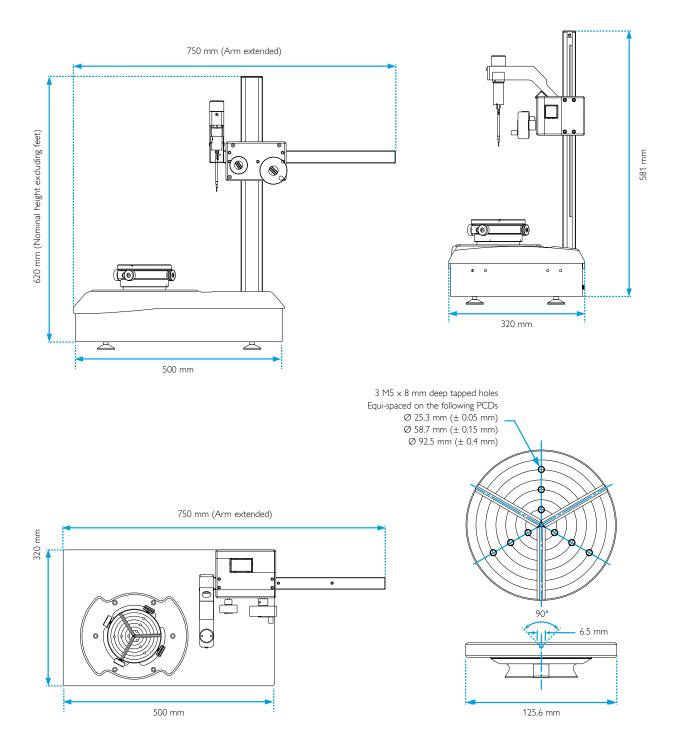
✓= Included
• = Optional

(Customer specific analysis available on request)

#### All accuracies and uncertainties are quoted at $20^{\circ}$ C $\pm$ $1^{\circ}$ C ( $68^{\circ}$ F $\pm$ $1.8^{\circ}$ F) with 1-50 µpr Gaussian filter at 6 rpm.

Taylor Hobson pursues a policy of continual improvements due to technical developments. We therefore reserve the right to deviate from catalogue specifications.

# Floor plan



# **Accessories**

All the accessories you need to begin using Taylor Hobson roundness measuring systems are supplied as standard. However, for more demanding requirements or improved measurement throughput, we have a range of accessories which may be ordered separately.

#### Flick standard

For rapid calibration of the gauge head; alternative to the standard gauge calibration set.

20 μm (788 μ") range code 112-2308\*

300 µm (0.012") range code 112-2233\*

### 2 Stylus arms

Ruby ball  $\times$  100 mm (3.94").

1 mm (0.039in) diameter,

code 112-3245

2 mm (0.078in) diameter,

code 112-3244

4 mm (0.157in) diameter,

code 112-3243

#### Bar Stylus

A 100 mm (3.9 in) stylus for measuring small diameter components.

code 112-3489

### 3 Six jaw component chuck

A 6 jaw precision scroll chuck.

Capacity - Inside diameter

20 mm - 95 mm (0.78 in - 3.74 in).

Capacity - Outside diameter 2 mm - 32 mm (0.08 in - 1.26 in).

code 112-1859

### 4 Glass hemisphere

For checking total system performance; UKAS calibration certificate is optional.

Roundness  $< 0.02 \mu m (0.8 \mu'')$ 

code 112-2324\*

### 6 Calibration set

For calibrating the gauge head. Comprises a circular glass flat and three gauge blocks (2.5 mm, 2.8 mm and 3 mm).

code 112-2889\*

### 6 Cresting pin

For checking the vertical and horizontal alignment of the gauge head.

code 112-4313

# Precision collet chuck – removable

Three ball type location.

code 112-4313

Note: Collet required - see below.

- 112/3554-1.0 1 mm collet
- 112/3554-1.5 1.5 mm collet
- 112/3554-2.0 2 mm collet
- 112/3334-2.0 2 11111 Colle
- 112/3554-2.5 2.5 mm collet
- 112/3554-3.0 3 mm collet
- 112/3554-3.5 3.5 mm collet
- 112/3554-4.0 4 mm collet
  112/3554-45 45 mm collet
- 112/3331-1,3 1,3 11111 COIIC
- 112/3554-5.0 5 mm collet112/3554-5.5 5.5 mm collet
- 112/3554-6.0 6 mm collet
- 112/3554-6.5 6.5 mm collet
- 112/3554-7.0 7 mm collet
- 112/3554-7.5 7.5 mm collet
- 112/3554-8.0 8 mm collet

### 8 RapidCentre™

For repeatable centering of small components. Standard range available, please contact Taylor Hobson for a customised solution.

### Kinematic dowel support set

For stable workpiece mounting.

code 112-1861

















# Customised solutions for special applications

Our strategy for success is simple, instead of just selling products, we provide solutions. If our standard instruments and accessories do not satisfy your needs, we can customise a solution to match your application.

Specifications are subject to change without notice.

# Surtronic® product range

**Surtronic® Duo II** - Measure surface roughness at the touch of a button and shows the result on a large colour LCD screen. Cycle time is 5 seconds and the result is saved until another measurement is taken.

- · Ready to use out of the box
- Battery life more than 10,000 measurements

Z Range	200 μm (7800 μin)
Resolution	0.01 μm (0.4 μin)
Accuracy	5% of reading + noise



**Surtronic® S-100 Series** - the very latest technology in high speed shop floor surface roughness measurement. The S-100 features a modern touchscreen interface, high power Li-ion battery and impact resistant mouldings.

- · Unique stylus lift for total flexibility
- 25 mm traverse length & 70 mm reach into bores
- Free Talyrofile analysis software available to download

Gauge range / resolution  $~400~\mu m~(0.012~in)$  /  $0.01~\mu m~(0.4~\mu in)$ 

Accuracy (5 µm diamond tip) 2% of reading + noise



**Intra Range** - Measure roughness, waviness and contour. A low cost, portable system for high level surface texture analysis on the shop floor.

- 50 mm (1.97 in) traverse with straightness datum
- Up to 32 mm range with the wide range gauge
- · Fast and easy calibration over a sphere

 $\begin{array}{lll} \textbf{Gauge range /} & WR^1 - 32 \text{ mm range } (1.26 \text{ in}) \text{ / } 15 \text{ nm } (0.59 \text{ } \mu\text{in}) \\ \textbf{resolution} & HP^2 - 2 \text{ mm } (0.08 \text{ in}) \text{ / } 0.8 \text{ nm } (0.03 \text{ } \mu\text{in}) \\ \end{array}$ 

Straightness accuracy 0.15 µm over any 20 mm (5.91 µin over any 0.79 in)

1. Wide Range gauge option. 2. High Precision gauge option.



**Talyrond® 170 Raceway** - A high speed roundness measurement system designed specifically to address the extreme demands of high volume bearing production measurement.

- Robustness suitable for 24/7 operation
- Integrated Spindle Protection System
- · High resolution crest drive
- · Ergonomic system layout

Gauge resolution 6 nm (0.24 μin)

Spindle accuracy ±15 nm (0.59 μin)







### The Metrology Experts

Established in 1886, Taylor Hobson is the world leader in surface and form metrology and developed the first roundness and surface finish measuring instruments.

www.taylor-hobson.com

# Sales department

Email: taylor-hobson.sales@ametek.com

+44 (0) 116 276 3771

- Design engineering special purpose, dedicated metrology systems for demanding applications.
- Precision manufacturing contract machining services for high precision applications and industries.

#### Centre of Excellence department

Email: taylor-hobson.cofe@ametek.com +44 (0) 116 276 3779

- Inspection services measurement of your production parts by skilled technicians using industry leading instruments in accord with ISO standards.
- Metrology training practical, hands-on training courses for roundness and surface finish conducted by experienced metrologists.
- Operator training on-site instruction will lead to greater proficiency and higher productivity.
- UKAS calibration and testing certification for artifacts or instruments in our laboratory or at customer's site.

#### Service department

Email: taylor-hobson.service@ametek.com

+44 (0) 116 246 2900

• Preventative maintenance – protect your metrology investment with an AMECare support agreement.







© Taylor Hobson Ltd. 2020

#### Taylor Hobson UK

(Global Headquarters)

PO Box 36, 2 New Star Road Leicester, LE4 9JQ, England

Tel: +44 (0)116 276 3771 taylor-hobson.sales@ametek.com



### Taylor Hobson France

Rond Point de l'Epine Champs Batiment D, 78990 Elancourt, France Tel: +33 130 68 89 30

taylor-hobson.france@ametek.com



#### Taylor Hobson Germany

Rudolf-Diesel-Straße 16, D-64331 Weiterstadt, Germany Tel: +49 6150 543 0 taylor-hobson.germany@ametek.com



#### Taylor Hobson Italy

Via Della Liberazione 24, 20068, Peschiera Borromeo, Zeloforamagno, Milan, Italy Tel: +39 02 946 93401

taylor-hobson.italy@ametek.com



### Taylor Hobson India

Divyasree NR Enclave, 4th Floor, Block A, Plot No. 1, EPIP Industrial Area, Whitefield, Bengaluru - 560066, India

Tel: +91 80 6782 3346 taylor-hobson.india@ametek.com



### Taylor Hobson China

taylor-hobson-china.sales@ametek.com

#### Shanghai Office

Part A1, A4. 2nd Floor, Building No. 1, No. 526 Fute 3rd Road East, Pilot Free Trade Zone, Shanghai, 200131, China

Tel: +86 21 5868 5111-110

#### Beijing Office

Western Section, 2nd Floor, Jing Dong Fang Building (B10), No. 10, Jiu Xian Qiao Road, Chaoyang District, Beijing, 100015, China

Tel: +86 10 8526 2111

#### Chengdu Office

No. 9-10, 10th floor, 9/F, High-tech Incubation Park, No. 160, Jinyue West Road, Chengdu 610041, China

Tel: +86 28 8675 8111

#### Guangzhou Office

Room 810 Dongbao Plaza, No.767 East Dongfeng Road, Guangzhou, 510600, China

Tel: +86 20 8363 4768



#### Taylor Hobson Japan

3F Shiba NBF Tower, 1-1-30, Shiba Daimon Minato-ku, Tokyo 105-0012, Japan

Tel: +81 34400 2400 taylor-hobson.japan@ametek.com



### Taylor Hobson Korea

#309, 3rd FL, Gyeonggi R&DB Center, 105, Gwanggyo-ro, Yeongtong-gu, Suwon-si, Gyeonggi-do, Korea, 16229

Tel: +82 31 888 5255 taylor-hobson.korea@ametek.com



### Taylor Hobson Singapore

20 Changi Business Park Central 2, #04-03/04, Singapore 486031

Tel: +65 6484 2388 taylor-hobson.singapore@ametek.com



#### Taylor Hobson Thailand

89/45, Moo 15, Enterprise Park, Bangna-Trad Road, Tambol Bangkaew, Amphur Bangplee, Samutprakarn Province 10540, Thailand

Tel: +66.2.0127500 Ext.505 taylor-hobson.thailand@ametek.com



#### Taylor Hobson Taiwan

10F-5, No.120, Sec. 2, Gongdao Wu Rd., Hsinchu City 30072, Taiwan

Tel: +886 3 575 0099 Ext 301 taylor-hobson.taiwan@ametek.com



#### Taylor Hobson Mexico

Acceso III No. 16 Nave 3 Parque Ind. Benito Juarez Queretaro, Qro. Mexico C.P. 76120

Tel: +52 442 426 4480 taylor-hobson.mexico@ametek.com



#### Taylor Hobson USA

27755 Diehl Road, Suite 300, Warrenville, II 60555. USA

Tel: +1 630 621 3099 taylor-hobson.usa@ametek.com



1100 Cassatt Road, Berwyn, PA 19312, USA

Email: info.corp@ametek.com Web: www.ametek.com