

JOINT WIDTH		MOVEMENT ±				
		HORIZONTAL		VERTICAL		
US	mm	US	mm	US	mm	
1"	25	1/2"	13	1/2"	13	

FINISH: MILL

PROJECT:

CUSTOMER:

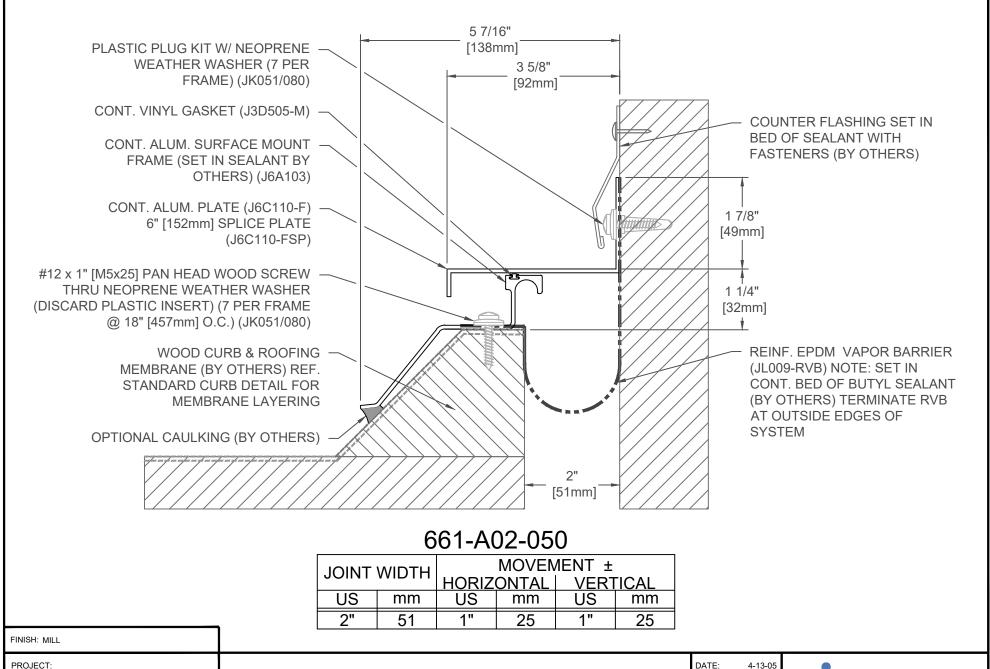
LOCATION:

APPLICATION: CURB MOUNTED CENTERING BAR ROOF/WALL CONDITION DATE: 4-13-05

SCALE: 1:2

DOC: CADJM.010/R4





APPLICATION: CURB MOUNTED CENTERING BAR ROOF/WALL CONDITION

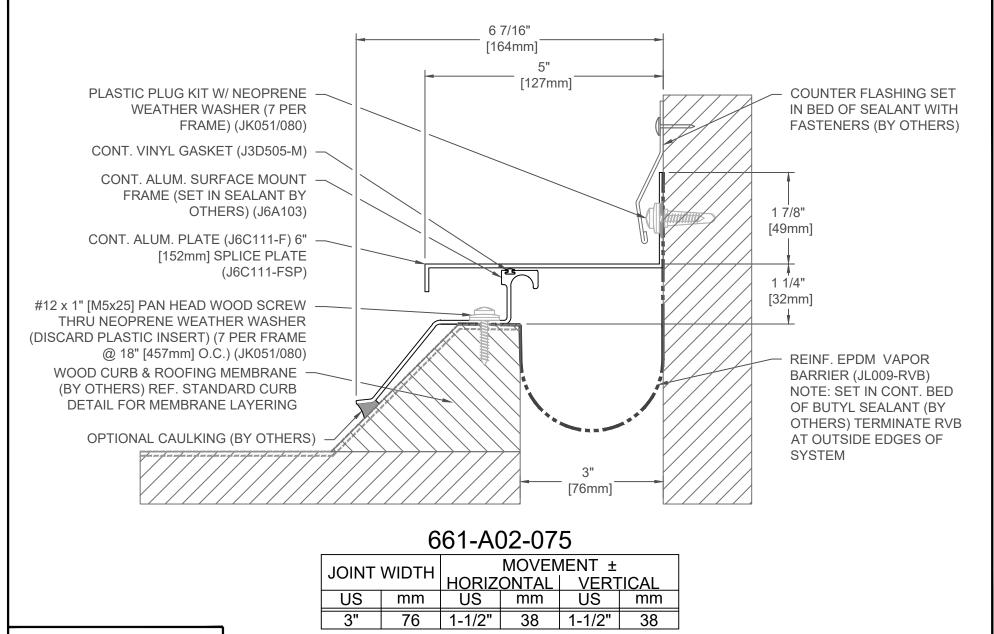
CUSTOMER:

LOCATION:

SCALE: 1:2

DOC: CADJM.010/R4

INPRO.
For More Information Visit: Inprocorp.com



FINISH: MILL

PROJECT:

CUSTOMER:

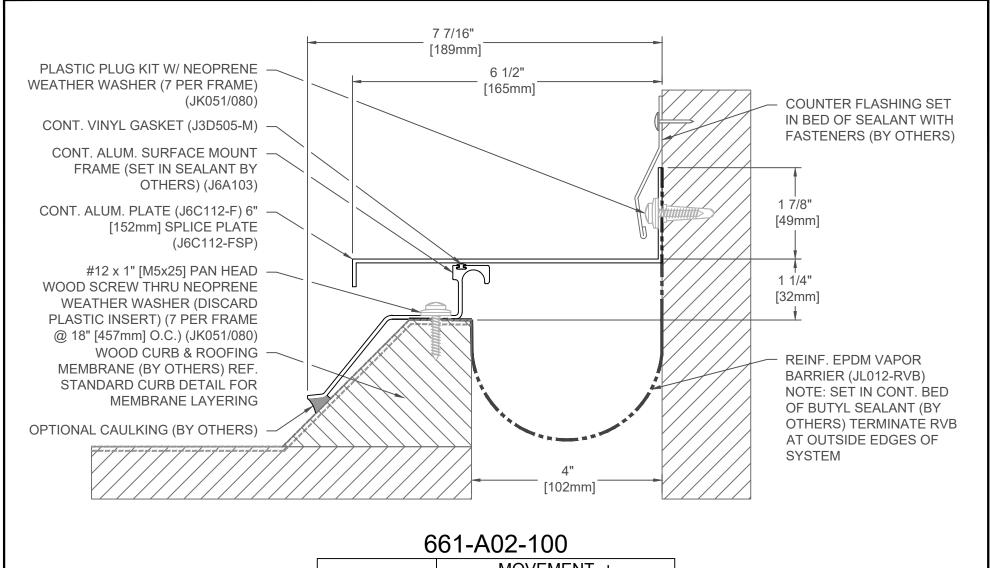
LOCATION:

APPLICATION: CURB MOUNTED CENTERING BAR ROOF/WALL CONDITION DATE: 4-13-05

SCALE: 1:2

DOC: CADJM.010/R4





JOINT WIDTH		MOVEMENT ±				
		HORIZONTAL		VERTICAL		
US	mm	US	mm	US	mm	
4"	102	2"	51	2"	51	

FINISH: MILL

PROJECT:

CUSTOMER:

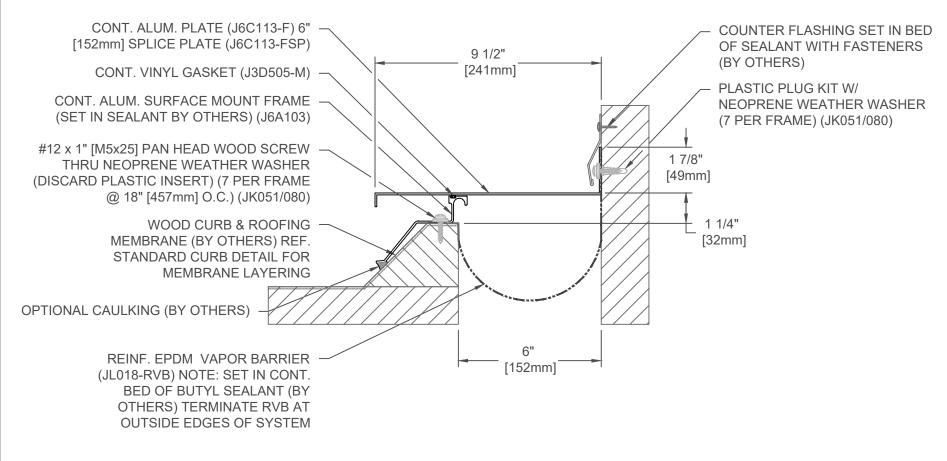
LOCATION:

APPLICATION: CURB MOUNTED CENTERING BAR ROOF/WALL CONDITION DATE: 4-13-05

SCALE: 1:2

DOC: CADJM.010/R4





661-A02-150

JOINT WIDTH		MOVEMENT ±			
		HORIZONTAL		VERTICAL	
US	mm	US	mm	US	mm
6"	152	3"	76	3"	76

FINISH: MILL

PROJECT:

CUSTOMER:

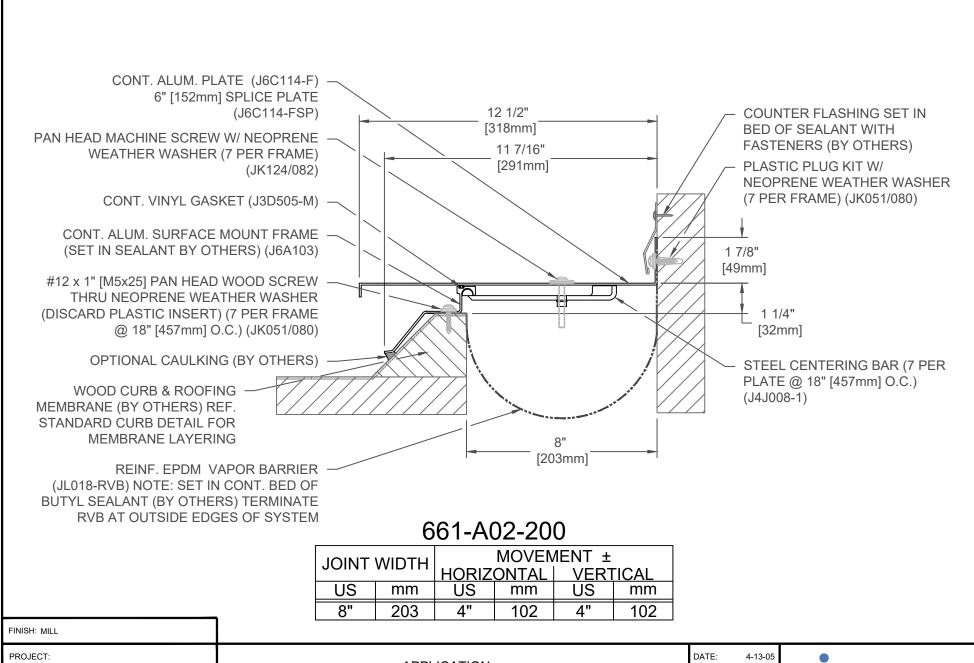
LOCATION:

APPLICATION: CURB MOUNTED CENTERING BAR ROOF/WALL CONDITION DATE: 4-13-05

SCALE: 1:4

DOC: CADJM.010/R4





APPLICATION: CURB MOUNTED CENTERING BAR ROOF/WALL CONDITION

CUSTOMER:

LOCATION:

SCALE: 1:4

DOC: CADJM.010/R4

INDFO.
For More Information Visit: Inprocorp.com

