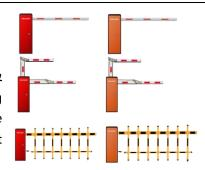


### Vehicle Barrier DS-TMG40X-XX

Vehicle Barrier DS-TMG40X-XX is the traffic management entrance & exit device for managing the vehicle in and out in toll station, parking lot, residence community, etc. It can be automatically controlled in the traffic management system or manually controlled by management staff.



*Notes:* Pictures for reference only, subject to our available products.

### Model Description

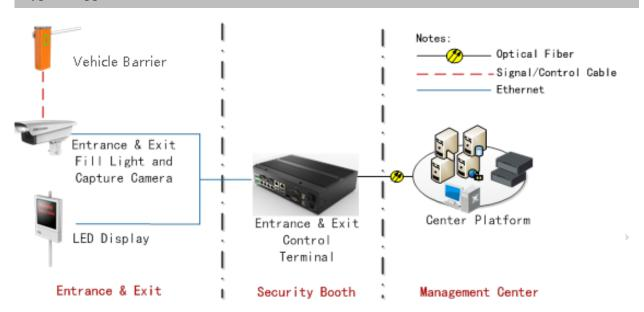
Product Model	Function Description			
DS-TMG400-LL	Digital barrier moving in low speed: straight bar 6 m 6s,			
D3-TWIG400-EE	left-handed			
DS-TMG400-LR	Digital barrier moving in low speed: straight bar 6 m 6s,			
D3-TWIG400-ER	right-handed			
DS-TMG400-ML	Digital barrier moving in medium speed: straight bar 4 m 3s,			
D3-TWIG400-WIL	left-handed			
DS-TMG400-MR	Digital barrier moving in medium speed: straight bar 4 m 3s,			
	right-handed			
DS-TMG400-HL	Digital barrier moving in high speed: straight bar 3 m 1.6~2s,			
	left-handed			
DS-TMG400-HR	Digital barrier moving in high speed: straight bar 3 m 1.6~2s,			
	right-handed			
DS-TMG403-LL	Fence barrier: straight bar 5 m 6s, left-handed			
DS-TMG403-LR	Fence barrier: straight bar 5 m 6s, right-handed			
DS-TMG401-LL	90° crank arm moving in low speed: 90° crank arm, 2.5+2.5m 6s,			
	left-handed			
DS-TMG401-LR	90° crank arm moving in low speed: 90° crank arm, 2.5+2.5m 6s,			
	right-handed			

### **Key Features**

- Lift and drop the bar through remote wireless control
- External traffic lights supported (Optional)
- External infrared protection supported (Optional)
- External induction coil supported (Optional)
- Control the bar lifting and dropping manually in power failure
- Start normally in extremely cold weather



### Typical Application



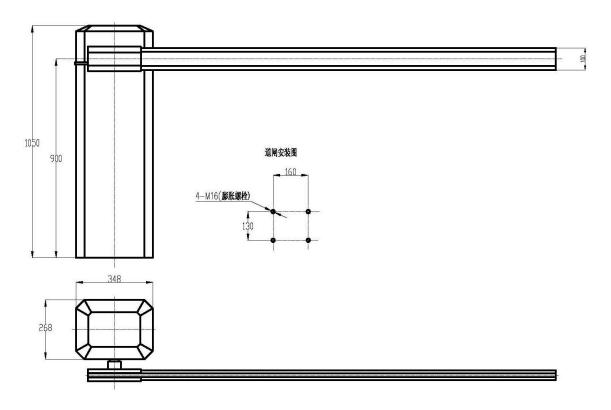


# Specification

Model	DS-TMG400-HR	DS-TMG400-HL	DS-TMG400-MR	DS-TMG400-ML	DS-TMG400-LR	DS-TMG400-LL	
Power Supply	220V 50Hz						
Power Consumption of the Electrical Machine	90W 220VAC						
Speed	1.6 ~2s		3s		6s		
Max. Length of the Straight Bar	3m		4m		6m		
Barrier Direction	Right-handed	Left-handed	Right-handed	Left-handed	Right-handed	Left-handed	
Barrier Type	Straight Bar						
Model Item	DS-TMG403-LR	DS-TMG403-LL	DS-TMG401-LR	DS-TMG401-LL	DS-TMG400-LR (Pressure Elec-wave Configured)	DS-TMG400-LL ( Pressure Elec-wave Configured )	
Power Supply	220V 50Hz						
Power Consumption of the Electrical Machine	90W 220VAC						
Speed	6s						
Max. Length of the Straight Bar	5m		2.5m+2.5m		5m		
Barrier Direction	Right-handed	Left-handed	Right-handed	Left-handed	Right-handed	Left-handed	
Barrier Type	Fence		90° Crank Arm		Straight Bar		



## Dimension



Unit: mm