



Product Code	Description
E2102L-2	20A 250V 2 Gang 2 Way Switch with Indicator IP66



E2102L-2



Product back view

Technical Specification

Rated Voltage: 250VAC, 50/60Hz

Rated Current: 20AX

SBL*: 250W

With indicator light (red LED)

Recommended wire size:

4mm² - 6mm²

*SBL - Self Ballasted Lamp

 IP66 – protected against dust and powerful water jets

• Dimensions: 83 x 83 x 68mm (WxHxD)


Comply to standards:

BS EN 60669-1

IEC 60669-1

GB/T 16915.1

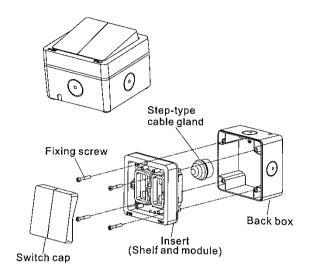
Switch Main Parts







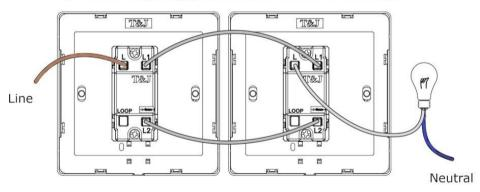
Installation Method



Note: When re-installing switch cap, observe orientation, left or right cap and in "up" position.

Typical 2-way Switch Connections

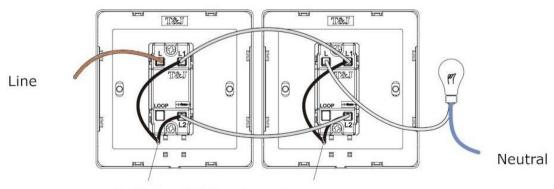
2-Way Switching Circuit (Control 1 lighting point from 2 switch locations)



1 gang 2 way Switch

1 gang 2 way switch

2-way Switching with Dark-on indicator light*



Indicator light's wire entry

^{*}This connection may not work for low wattage (<5W) LED lamp load, the lamp may appear dimly lighted even if switched off.