Instrumentation Gauge Valves

SGBV / SGBV2 Series





Features

- Stainless Steel construction.
- 1/2 in. and 3/4 in. male to 1/2 in. female end connections.
- 1/2 in. female gauge ports as standard.

Specifications

- Maximum Working Pressure Rating: 6000 psig (413 bar) @100°F(38°C)
- Temperature Rating: -65 to 450°F (-54 to 232 °C) with PTFE packing
- Body Material: 316 Stainless Steel
- Orifice: 0.125 in. (3.2mm), 0.250 in. (6.4mm)

Testing

- Each Valve is tested with nitrogen at 1000psig(69bar) to maximum allowable leak rate of 0.1 SCCM.
- Hydrostatic shell test is porformed at 1.5 times of the working pressure (Optional).

Ordering Information

Example:
$$\frac{SGBV}{1} - \frac{M}{2} \frac{8N}{3} - \frac{F}{2} \frac{8N}{3} - \frac{M40}{4}$$

- Components can limit the pressure and temperature ranges of the valve. Please consult BMT (SUPERLOK) sales representative for your specific application.

1. Valve Series

- □ **SGBV** = Gauge
- □ **SGRV** = Gauge Root Valve
- □ **SGBV2** = Gauge 2-Valve

2. End Connection Type

- □ **M** = Male Pipe Thread
- □ **F** = Female Pipe Thread

3. Port Size

Size (inch)	1/4	3/8	1/2	3/4
Screwed NPT	4N	6N	8N	12N
Screwed BSPT	4R	6R	8R	12R

4. Body Material

☐ (Blank) = 316 Stainless Steel☐ M40 = Alloy (Monel)

% For special sizes and configurations, please consult BMT (SUPERLOK) sales representative.

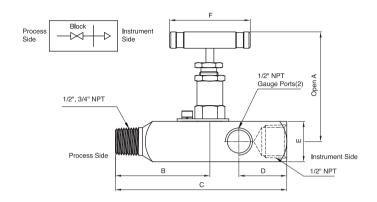
Instrumentation Gauge Valve Manifold Valves

Table of Dimensions

SGBV (Gauge Valve)

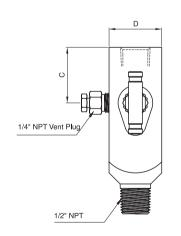
Process Side Instrument Side Instrument Side

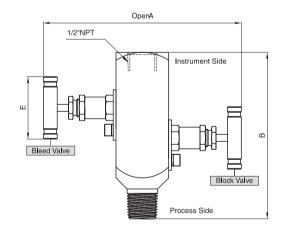
SGRV (Gauge Root Valve)

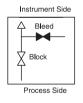


Don't No.	End Connections		Dimensions (mm)					
Part No.	Process	Instrument	Α	В	С	D	Е	F
SGBV-M8N-F8N	1/2" Male NPT	Male NPT 1/2" Female NPT	CO /	F/ 0	00.0	-	32.0	45.0
SGBV-M12N-F8N	3/4" Male NPT	1/2" Female NPT	68.4	54.0	90.0			
SGRV-M8N-F8N	1/2" Male NPT	1/2" Female NPT	68.4	75.0	136.0	38.1	32.0	45.0
SGRV-M12N-F8N	3/4" Male NPT	1/2" Female NPT						

SGBV2 (Gauge 2-Valve)







Dort No.	End Connections		Dimensions (mm)					
Part No.	Process	Instrument	Α	В	С	D	Е	
SGBV2-M8N-F8N	1/2" Male NPT	1/2" Female NPT	142	120	40	38	45	

⁻ Dimensions and Drawings are for reference only and are subject to change without prior notice.

⁻ Unless otherwise specified, all dimensions are in millimeters.

⁻ Sizes, pressure classes, and end connections not listed are available upon request.

⁻ Dimensions shown with SUPERLOK nuts finger-tight, where applicable.