







WALL FINISH PROFESSIONALS

AIWAN • MALAYSIA • THAILAND



BRICK & STONE VENEER . TEXTURED PAINT . KASTPANEL . ECES . TEXTURE COATING . PEBBLE STONE COATING



suzuka.com.my

O f suzuka.group

Photos of the products shown in this catalogue may vary in color due to lighting condition & printing. We suggest you examine actual product samples before ordering.

Hotline: +6012-258 7388







TEXTURECOATING-E2.1-2403

WALL FINISH PROFESSIONA

SINCE **1977**

MAGIC GRANITE, STONY COAT & CERAMIC COAT

FOR THE EXTERIOR & INTERIOR

Conforms to LEED, **U.S. Green Building Council Standards**



MAGIC GRANITE

- Rougher surface
- With mineral flakes, it brings minor reflective effects, to create extraordinary looks.

- Rough surface
- · With natural stone, to create natural stone look effect.

CERAMIC COAT

- Sandy surface
- Create fine and

- simple looks.

Conforms to LEED, U.S. Green Building Council Standards

Application Process

The state of the s												
Process	Product Code	Dilution	Packing	Number of Coats	Coating Interval	Consumption (±15%)	Coverage (per drum)	Application Tools				
1 Surface Preparation	Surface shall be dry and free form dirt, oil, grease and other contaminants. All cracks or defective substrate shall be repaired with suitable cement filler.											
2 Primer	EMP	Max 5% clean water	1 L	1	3 hrs	7 - 9 m²/l	7 – 9 m²	Roller or Brush				
			18 L				126 – 162 m²					
3 Texture Coat	MGM	-	25 kg	1 - 2	24 hrs	4.2 - 5.0 kg/m²	5 – 6 m²	Spray Gun (Nozzle 8 mm)				
	NSC	-	25 kg	1 - 2	24 hrs	4.2 - 5.0 kg/m²	5 – 6 m²	Spray Gun (Nozzle 6.5 mm)				
	TC	-	25 kg	1 - 2	24 hrs	3.0 - 3.6 kg/m²	7 – 8 m²	Spray Gun (Nozzle 5 mm)				
4 Top Coat	FSI	-	1 L	1 – 2	-	8 - 10 m²/l/coat	8 – 10 m²	Roller or Brush				
			15 L				120 – 150 m²					
Primer Colours												
1 EMP White 2 EMP Light Yellow				EMP-03-DY EMP-04-LR	5 EMP Dark F 6 EMP Dark E		7 EMP Light Grey EMP-07-LG 8 EMP Dark Grey EMP-08-DG					

SUZUKA® SPRAY GUN



Spray Gun

1 pc

Features & Benefits:

- Consistent spray pressure
- Easy maintenance
- Easy to clean
- Easy to control
- Exchangeable nozzle
- No replacement parts required
- Made in Taiwan











Air Nozzle 3 pcs

Material Nozzle 3 pcs

Suitable for :	-	NSC	MGM/TC	тс	NSC	MGM	
Diameter	1.5mm	2.0mm	2.5mm	5.0mm	6.5mm	8.0mm	
Nozzle Code	A1	A2	A3	M1	M2	M3	



SUZUKA® PRIMER (EMP) **Features & Benefits**



SEALER

PRO

WALL SEALER PRO

- Protects against alkaline and efflorescence.
- Excellent adhesion on masonry substrate.
- Water based, non-hazardous, low odor, non-toxic, formaldehyde and heavy metal free.

WALL SEALER PR

WALL SEALER F

SUZUKA® TOP COAT (FSI CLEAR) Features & Benefits

- Protects against weather and ultraviolet damage.
- · Provides dirt and stain resistance.
- Protects against fungus and algae growth.
- · Low sheen and preserves original color.
- · Water based, low odor, non-hazardous, non-toxic, formaldehyde and heavy metal free.
- Easy to apply prevents uneven appearance when dried.

Superior primer for concrete, skimmed or masonry surfaces.

This sealer that has good substrate penetration abilities to increase adhesion of product to prevent chalking or peeling off. It has excellent alkaline resistance properties that can prevent efflorescence. It is an ideal base coat for any SUZUKA® or any wall finish products.



• Excellent alkaline resistance to prevent efflorescence.

• Prevents skim coat from chalking & peeling off.







Surface Dry : 1 Hard Dry : 5 Recoating : 5 6.5 - 8.5 m²/l/coat Substrate Temperature: 23°C - 26°C

Good for new walls and repainting.

· Extremely good penetration.

Suitable for:

- · Masonry wall
- Brickwork
- Plaster
- Skimmed Coat
- · Asbestos free substrate

- - - · Applicable with brush, roller or spray gun. Spray Angle Degree

 Excellent adhesion. · Exterior and interior use.

- 1.8 2.0 mm 65° - 80°
- **210** psi/150kg/cm²

MAGIC GRANITE

With the multi-tone combination of brilliant inorganic mineral flakes, a natural and coarse, yet exquisite granite look is created.

Packing Data:

Primer (EMP)

Texture Coat

Topcoat (FSI)

Coverage: 5-6 m²
















MGM-322

MGM-323


MGM-321















STONY COAT

Using a combination of color sands, SUZUKA® Stony Coat crafts the authentic effects of natural stones. Its granular surface gives the wall a bold and prominent finish.

Packing Data:

Primer (EMP)


1_L

Texture Coat 25kg

Topcoat (FSI)


Coverage: 5-6 m²













CERAMIC COAT

The blend of fine grandeur color sands forms a suave and refined texture, giving the walls an elegant and graceful outlook.

Packing Data:

Primer (EMP) Texture Coat

25kg

Topcoat (FSI)

Coverage: 7-8 m²

